# PROFESSIONAL PRODUCTS CATALOGUE 2021



## MESSAGE



#### Creating value that exceeds customer expectations

It is 90 years since Keiichi Nakanishi founded Nakanishi Manufacturing, the original name of NSK. Over the years, we have drawn on our high-speed rotational know how to continuously innovate our growing range of dental equipment. We have built solid trust amongst customers in more than 135 countries supported by our 15 worldwide offices, securing NSK the No. 1 share of the global market for rotational dental instruments.

President & CEO Eiichi Nakanishi

NSK United Kingdom Ltd. C. NSK/Europe GmbH NSK France S.A.S. ONSK/Dental Italy S.rl.

NSK Dental Spain S.A.S

NSK Rus & CIS

NSK Dental Korea Co., Ltd. NSK Shanghai Co., Ltd.

NSK Middle East FZCO NSK Nakanishi Asia Pte. Ltd.

NSK Oceania Pty. Ltd.

NSK Oceania Ltd.

## GLOBAL NETWORK

NSK'America Latina Ltda.

erica Corp

### Setting up business units worldwide to satisfy local needs

## CREATE IT.

NSK exists to collaborate with people around the world to pursue technological innovations that create additional value by delivering superior products and service for our customers. Enhancing the lifestyles of the patients under their care. We are determined to remain a consistently creative partner in the years ahead.

RELEVANCE

CONFIDENCE

PRECISION

**SMILE** 



INNOVATION

PROFESSIONALISM

### Contents

MESSAGE / GLOBAL NETWORK / CREATE IT. / Couplings	
AIR TURBINES	2-13
CONTRA-ANGLES	
CLINICAL MICROMOTORS	
ORAL HYGIENE	
ENDODONTICS	
MOBILE DENTISTRY	
SURGICAL	
MAINTENANCE	
DENTAL LABORATORY	
Spare Parts	

### Couplings







# POWERE

### YouTube #1

### YouTube#2

#### YouTube#3


#### Advanced technology a key factor In significantly increased durability of Ti-Max Z

We have completely redesigned the shape and sourced improved materials for the bearing retainer to reduce frictional resistance and developed a new type of bearing to almost double the durability to accommodate constant thermodisinfector and autoclave usage.

Z900L	200%* (compared with previous models)
X600L	
	* Based on internal air turbine bearing durability test data Durability evaluation test

#### DURAGRIP non-slip, scratch-resistant surface treatment technology

We blast-finish the pure titanium body surface utilising micro-abrasion before applying the DURAGRIP surface finish. The micro-abrasion enhances resistance to scratches and contributes to the firm, reliable non-slip arip.





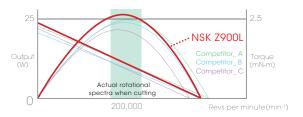
#### New three-dimensional rotor

We harnessed the latest computer analysis software to develop a rotor with higher output. We created a new three-dimensional curved shape after relentless simulations and pilot production. The blade is 50% larger than that of the Ti-Max X Air Turbine. With this new rotor, the air turbine delivers an amazing 26 watts\* of power. \*With the Z900L

Ti-Max Z Cartridge Ti-Max X Cartridge Blade surface 50% larger

#### High output for smoother cutting

The 26 watts power output from the new rotor significantly enhances the performance during clinical applications. This can dramatically reduce treatment time and noticeably improve treatment comfort for the clinician and patient alike.



TI-Max Z • Titanium Body with Scratch Resistant DURAGRIP • Cellular Glass Optics • Ceramic Bearings • Clean Head System • Push Button Chuck • Quattro Spray • Microfilter • Air Pressure Regulating Valve

#### Connect to NSK Couplings




Miniature Head : Power : 23 W, Speed : 360,000-440,000 min<sup>-1</sup>, Head Size : ø10.8 x H 12.1 mm \*Both standard and short shank burs are applicable. Standard Head : Power: 26 W, Speed: 320,000-400,000 min-1, Head Size: ø12.5 x H 13.1 mm

Quattro Spray



#### Connect to Other Couplings

Miniature Head : Power : 21 W, Speed : 360,000-440,000 min<sup>-1</sup>, Head Size : ø10.8 x H 12.1 mm \* Both standard and short shank burs are applicable. Standard Head : Power : 24 W, Speed : 320,000-400,000 min<sup>-1</sup>, Head Size : ø12.5 x H 13.1 mm



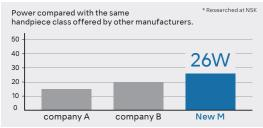
# S-Max M

### POWER

The new rotor shape was developed using a state-of-the-art computer simulation and fluid analysis software. This rotor delivers a significant 6W boost in power from 20W to 26W. The handpiece becomes an extension of the operator and provides a cutting feel that facilitates more intricate operations. Its elegant, slim design is replete with the expertise and technology accumulated over decades by the handpiece experts at NSK.

#### 26W power

The internal structure is completely redesigned to achieve superior noise and vibration reduction, including the new 26W high power rotor.



Power [W] at 0.3MPa



The new rotor design is optimized using a rotating air flow simulation, resulting in 26W of power through the efficient use of air supply energy.

#### All stainless body

The handpiece body is stainless steel, making it corrosion resistant and sturdy. Its satin-like finish fits comfortably in your hand.

S-Max Modol

#### **Clean Head System**

The Clean Head System has an anti-suck back mechanism that stops blood and foreign matter from entering the head from the oral cavity. As a result, the ball bearings and mechanical parts last longer.

#### Simple cartridge change

The handpiece is designed with barrel type cartridge. The cartridge is easy to replace. Changing the cartridge also eliminates water blockage.

#### Quattro Spray

Sprays more effectively over the entire bur for better cooling.






S-Max M • Stainless Steel Body • Cellular Glass Optics • Ceramic Bearings • Clean Head System • Push Button Chuck • Quattro SpraySimple • Simple Cartridge Change



Miniature Head : Power : 23 W, Speed : 380,000-450,000 min<sup>-1</sup>, Head Size : Ø10.6 x H 12.4 mm \*Both standard and short shank burs are applicable. Standard Head : Power : 26 W, Speed : 350,000-430,000 min<sup>-1</sup>, Head Size : Ø12.1 x H 13.3 mm

Quattro Spray



# Ti-Max X450

### Unique 45-degree angled head provides incredible accessibility.

The slim-form Ti-Max X450 series possesses a unique 45-degree angled head specially designed to access hard-to-reach areas for sectioning and extraction of third molars and other impacted teeth. The X450's robust 21 watts of cutting power and effective cooling system - featuring triple water jets - ensure safe and effective treatment during a variety of surgical procedures.



Power : 21 W, Speed : 380,000-450,000 min<sup>-1</sup>, Head Size : ø11.2 x H 13.5 mm • For FG extra-long burs (25 mm) only • Titanium Body with Scratch Resistant DURACOAT • 45° Angle Head • Cellular Glass Optics • Ceramic Bearings

- Clean Head System 
   Push Button Chuck 
   Triple Water Jet



COUPLING TYPE	NSK Optic	KaVo®	Sirona®	W&H®	Bien-Air®	NSK Non-Optic	QD	M4
MODEL	X450L	X450KL	X450SL	X450WLED	X450BLED	X450	X450QD	X450M4
ORDER CODE	P1078	P1079	P1080	P1082	P1081	P1088	P1086	P1092
LIGHT	T Optic				Non-Optic			

#### Superior accessibility



The 45-degree angled head offers excellent accessibility and visibility during root separation procedures and the removal of hard tissue covering impacted third molars.

The Ti-Max X450 permits optimal access to molars and a diverse range of operative procedures. Mandibular Right Third Molar Extraction



The labial and cheek mucous membranes do not interfere with treatment, and the bur can be maintained at a safe and optimal angle due to no contact on the turbine body. The X450's slim form factor also provides maximum visibility.



Extending the labial or cheek mucous membranes is hard, which makes it difficult to have a delicate, tactile sense while cutting. Maintaining the bur at an optimal angle and direction is also problematic

# S-Max pico

# The innovative air turbine with ultra mini head and super slim body shape

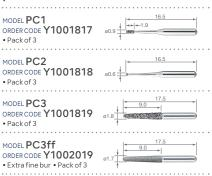
The NSK S-Max pico series has been developed for the operation of Minimal Intervention (M.I.). The ultra mini head and super slim handpiece design is the result of fine NSK precision engineering, allowing a wider view of the operational field and greater flexibility for dexterity.





S.MOX DICO M4

#### pico bur



#### 16.0 MODEL PC4 7.0 ORDER CODE Y1001820 Pack of 3 MODEL PC4ff 16.0 ORDER CODE Y1002020 • Extra fine bur • Pack of 3 14.0 MODEL PC5 4.0 ORDER CODE Y1001821 Pack of 3 MODEL PC5ff 14.0 ORDER CODE Y1002021 • Extra fine bur • Pack of 3

MODEL PC6 ORDER CODE Y1001822 • Pack of 3	
MODEL <b>PC6ff</b> ORDER CODE <b>Y1002022</b> • Extra fine bur • Pack of 3	

Non-Optic MODELS-Max pico M4 ORDER CODE P1217 (00)

MODEL **pico bur set** ORDER CODE **Y1001816** • P1-6/1 pcs. each



#### Size specifications of the S-Max pico series



NSK


# DynaLED

### Self-generating LED illumination

NSK DynaLED turbine handpieces take advantage of NSK micro precision engineering, resulting in high performance and long term reliability. These innovative turbines include a dynamic integrated mini power generator which delivers long life and daylight quality LED illumination when connected to any standard non optic air tubing. Clinicians can instantly gain the advantage of LED illumination on their existing or new dental equipment, simply for the cost of the turbine. NSK has chosen stainless steel for DynaLED turbines to give high priority for durable, stable and long term function.

### NSK long life micro power generator – high efficiency and long term durability

- NSK has applied the very latest technologies and materials to achieve long term efficiency and reliability.
- Micro power generator is electronically calculated to produce the correct power source for highly effective LED illumination.
- The performance of the handpiece is not influenced by the micro power generator.



#### DynaLED - a perfectly balanced turbine handpiece

Even with the integrated power generator, NSK DynaLED is a perfectly balanced, high performance turbine handpiece. Clinicians will notice no weight nor balance difference when compared to a conventional turbine handpiece.

#### LED durability

The LED light source is significantly more durable than quartz, replicating daylight illumination quality.





Dynaled M600LG M4

### DynaLED

• Stainless Steel Body • Cellular Glass Optics • Ceramic Bearings • Clean Head System • Push Button Chuck • Quattro Spray



Miniature Head : Power : 15 W (M4, B2) / 13 W (QD), Speed : 380,000-450,000 min<sup>-1</sup>, Head Size : ø10.6 x H 12.4 mm, 25,000 LUX \*Both standard and short shank burs are applicable. Standard Head : Power: 16 W (M4, B2) / 14 W (QD), Speed : 330,000-430,000 min<sup>-1</sup>, Head Size : ø12.1 x H 13.3 mm, 25,000 LUX





## **FX Plus**

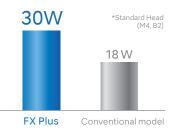
### Powerful all the way.

The FX Plus Series of high speed handpieces has been enhanced to meet expectations in modern dental procedures. Precision engineered to offer the power and reliability-required to perform clinical procedures. The new FX Plus turbine cartridge delivers increased smoothness, while the bur retention system has been engineered to securely retain the bur under increased torque loads. The stainless steel body is comfortable in the hand and is angulated at the optimum degree for excellent direct visibility of the operating site without compromise.

#### 60% Power Boost

FX Plus is dramatically more powerful than its predecessors thanks to the combination of NSK's air turbine simulation technologies. Rated at a maximum of 30 watts, this new model boasts the highest power rating in its class. That concentrated power, along with the bur's high rotational accuracy, creates a synergistic effect that ensures fast, precise treatments.

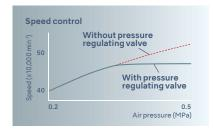




#### Air pressure regulating valve

The internal pressure regulating valve maintains a stable supply of pressure to the handpiece head section, preventing premature deterioration of the rotor due to excessive rotational pressure.

EX Plus



#### **NSK Ceramic Bearings**

Ceramic Bearings are 25% harder than conventional steel bearings but are only half the weight. Because frictional wear between the ball bearings and the bearing retainer is significantly reduced the efficiency and durability is significantly increased.

#### **Clean Head System**

The Clean Head System has an anti-suck back mechanism that stops blood and foreign matter from entering the head from the oral cavity. As a result, the ball bearings and mechanical parts last longer.

#### Quattro Spray

Sprays more effectively over the entire bur for better cooling.



### FX Plus Non-Optic



Miniature Head : Speed : 380,000-450,000 min<sup>-1</sup>, Head Size : ø10.6 x H 12.4 mm \*Both standard and short shank burs are applicable. Standard Head : Speed : 325,000-410,000 min<sup>-1</sup>, Head Size : ø12.1 x H 13.3 mm

Quattro Spray



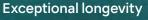
• Stainless Steel Body • Ceramic Bearings • Clean Head System • Push Button Chuck • Quattro Spray • Simple Cartridge Change



# PanaAir FX

### **Evolution of PANA-Series**

PanaAir FX offers much more endurance and power than previous models, while being just as easy to handle. Its sleek design provides maximum visibility of the operating field, easily reaching all areas of the oral cavity.



Newly designed bearing structure (h) with greater wear resistants and extended lifespan.

Solid stainless steel construction allows it to easily withstand continuous autoclaving and thermo-disinfection.

#### Unsurpassed durability

Built to excel in clinical situations. Featuring a scratch-resistant stainless steel body and head. Thanks to its uniquely designed shock-resistant head design, PanaAir FX's turbine rotor won't get damaged even if dropped onto a concrete floor.


#### Air pressure regulating valve

The internal pressure regulating valve maintains a stable supply of pressure to the handpiece head section, preventing premature deterioration of the rotor due to excessive rotational pressure.









precise treatments

30% power boost



PanaAir FX is dramatically more powerful than its predecessors thanks

to the combination of NSK's air turbine simulation technologies. Rated

at a maximum of 20 watts, this new model boasts the highest power rating in its class. That concentrated power, along with the bur's high

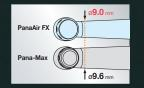
rotational accuracy, creates a synergistic effect that ensures fast,

FX Conventional model

\*Standard Head

#### Slim-line stainless steel body

PanaAir FX's slim-line body guarantees excellent accessibility to the entire oral cavity. As a result, visibility of the treatment area is maximized, allowing you to work with total efficiency.



#### Easy-to-change cartridges

PanaAir FX cartridges are long lasting and easy to change, helping you to control cost and minimize downtime. Once the cartridge is changed, the instrument is as good as new.



• Stainless Steel Body • Ceramic Bearings • Clean Head System (Push Button Type) • Push Button Chuck (except Wrench Type) • Single Spray • Air Pressure Regulating Valve (except QD Type)

#### **Push Button Type**

Standard Head : Power : 20 W, Speed : 350,000-450,000 min<sup>-1</sup>, Speed (QD Coupling) : 300,000-400,000 min<sup>-1</sup>, Head Size : ø11.2 x H 13.4 mm



#### Wrench Type

Standard Head : Power : 17 W, Speed : 350,000-450,000 min<sup>-1</sup>, Head Size : ø11.2 x H 12.6 mm



## Ti-Max Z **Contra-angle Series**

### YouTube #1

## YouTube #2 YouTube #3

GA TUNGA 1

#### Anti Heat System (Z95L, Z85L, Z84L)

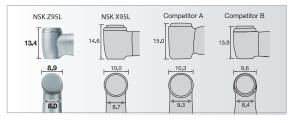
Our proprietary Anti Heat System dramatically reduces the heat typically experienced with speed increasing contra-angles. This feature improves patient safety without compromising manoeuvrability.

#### The smallest head

The head is angled 2° more than X95L for much better visibility and accessibility even for molars and other areas that are difficult to treat.

#### The slimmest neck

The slimmer neck provides much better visibility compared to existing products, delivering wide visibility of all treatment areas.



#### Amazingly silent operation

Z95L produces minimal noise and virtually eliminates vibration - a significant advantage for both clinicians and patients. These features are the result of NSK micro precision engineering technology.

#### **Outstanding durability**

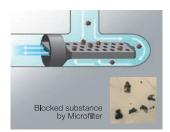
Z95L exceeds all professional current expectations for reliability and durability, even when compared to its closest competitor. NSK tests show that Z95L is more than twice as durable as any other comparable handpiece in the global market. The Z95L gear shapes have



been designed using High Spec 3D simulation software to achieve optimal results in terms of durability and noise level minimization.

#### **Microfilter**

Microfilter works to prevent particles from entering the water spray system in order to guarantee optimum water spray cooling at all times









1:5

1:4.5

NSK TI-MOX Z85L

NSK TI-MAX Z8AL

#### MODEL Z95L ORDER CODE C1034

1:5 Increasing • Exceptional Durability • Quattro Spray • For FG burs (ø1.6) • Ceramic Bearings • DLC Coating • Anti Heat System • Max Speed : 200,000 min<sup>-1</sup>

#### MODEL Z85L ORDER CODE C1062

1:5 Increasing • Exceptional Durability • Single Spray • Miniature Head • For FG burs (ø1.6) • Ceramic Bearings • DLC Coating • Anti Heat System • Max Speed : 200,000 min<sup>-1</sup> \*Short Shank burs only



Head size comparison Z85L offering extraordinary visibility and accessibility.



Quattro Spray

Single Spray

#### MODEL Z84L ORDER CODE C1135

1:4.5 Increasing • Exceptional Durability • Quattro Spray • Miniature Head • For FG burs (ø1.6) • Ceramic Bearings • DLC Coating • Anti Heat System • Max Speed : 180,000 min<sup>-1</sup> \* Short Shank burs only



Head size comparison Z84L offering extraordinary visibility and accessibility.

#### MODEL Z25L ORDER CODE C1038 1:1 Direct Drive • Single Spray • For CA burs (ø2.35) • Max Speed : 40,000 min-1

MODEL Z24L ORDER CODE C1126 1:1 Direct Drive • Single Spray • Miniature Head • For CA burs (ø2.35) • Max Speed : 40,000 min<sup>-1</sup>

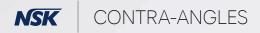
#### MODEL Z15L ORDER CODE C1039 4:1 Reduction • Single Spray • For CA burs (ø2.35) • Max Speed : 10,000 min<sup>-1</sup>

MODEL Z10L ORDER CODE C1040 16:1 Reduction • Single Spray • For CA burs (ø2.35) • Max Speed : 2,500 min<sup>-1</sup>





Single Spray



# Ti-Max Z45L

### 45-Degree Angled Head Supplies Superior Accessibility and Maximum Visibility

The world's first 45-degree contra-angle, Ti-Max Z45L provides effortless access to hard-to-reach molars that a standard contra-angle simply can't match. The slim-form Ti-Max Z45L also offers excellent visibility and high operability, creating more space between adjacent teeth and the handpiece body. Ti-Max Z45L's NSK TIMAT LAST powerful and consistent cutting shortens treatment time for time-consuming sectioning and third-molar extractions compared to standard contra-angles, dramatically reducing stress for both clinicians and patients.

·A?







#### Superior Accessibility

The 45-degree angled head allows easy access to the molar region, minimizing interference from the front teeth and adjacent teeth.

• Titanium Body with Scratch Resistant DURAGRIP • 45° Angle Head TI-Max Z45L optic •Cellular Glass Optics •Ceramic Bearings •Clean Head System •Push Button Chuck •Quattro Spray (Water Jet / Mist) •Microfilter •Anti Heat System •DLC Coating



#### **Two-Way Spray Function**



The world's first two-way spray function allows you to instantly choose a mist or jet spray depending on the conditions and procedure with an enclosed dedicated tool. The water jet spray prevents subcutaneous emphysema in surgical procedures, and the mist spray effectively cools the bur while cutting.

#### Superior Accessibility Enables a Vast Variety of Clinical Applications



#### Sectioning a Mandibular Left Impacted Third Molar

You can gain a comfortable finger rest without stress thanks to the extra space the slim Ti-Max Z45L creates between the front teeth. It is also easy to maintain the bur at an optimal angle and achieve precise sectioning, even when the operating depth is close to apex.



Caries Removal from Maxillary Left Second Premolar on Palatal Side When working on the palatal side of a second premolar, Ti-Max Z45L ensures that you can operate smoothly and have plenty of working space between the maxillary adjacent teeth.



#### Caries Removal from a Maxillary Left Lateral Incisor's Cervical Area

Securing a solid finger rest on a front tooth enables stable cutting without interference from other teeth. Since you can also freely control the angle of the bur, minimal intervention treatments are also possible.



#### Clarifying the Root Canal Orifice of a Mandibular Right Second Premolar

Ti-Max Z45L enables you to prep smoothly without interference from the rubber dam clamp. Its flexibility also makes treatments safer and more precise.

# S-Max M

### TOUGHNESS

The S-Max M series contra-angles have dramatically improved durability, and feature an updated internal body design and chuck mechanism.

They are NSK's next-generation standard - a marriage of ergonomic sophistication and smooth cutting feel. Experience them for yourself.

#### Updated internal body design

The all new internal design makes it even more durable, and it can withstand repeated autoclave sterilization and the hostile environment of thermo-disinfection.

#### **Clean Head System**

The Clean Head System has an anti-suck back mechanism that stops blood and foreign matter from entering the head from the oral cavity. As a result, the ball bearings and mechanical parts last longer.

#### All stainless body

The handpiece body is stainless steel, making it rust-proof and sturdy. Its satin-like finish fits comfortably in your hand.

#### A new chuck mechanism provides even greater holding strength

The bur holding chuck mechanism has been updated further improving operator and patient safety. And because it's easy to use, you can totally focus on the treatment.

#### Slimmer shape

The grip has been made slimmer in response to requests for a design that avoids contact with the front teeth when accessing molars.

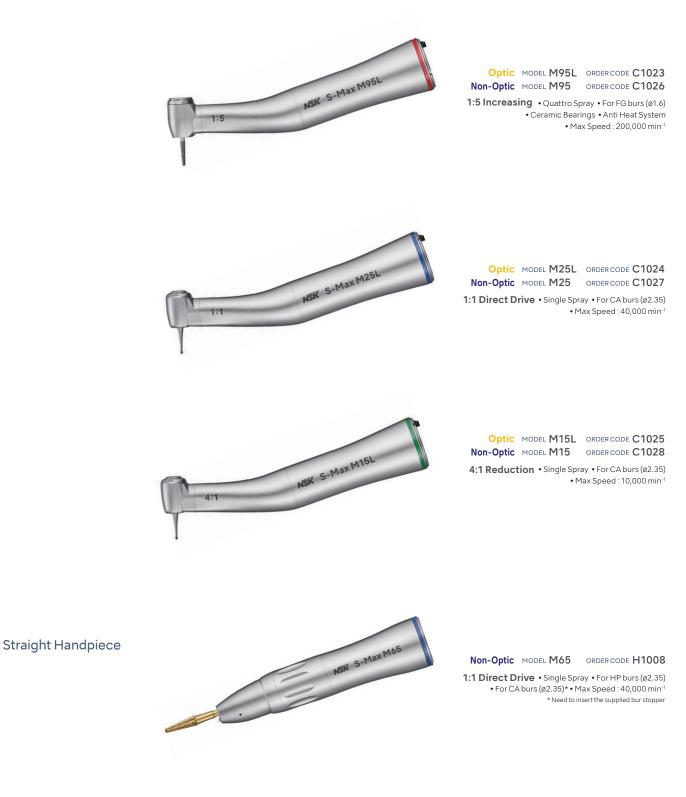
#### **Quattro Spray**

Sprays more effectively over the entire bur for better cooling. \*M95L/M95 only



### S-Max M

• Stainless Steel Body • Cellular Glass Optics • Clean Head System • Push Button Chuck (exclude M65)



# **FX** series

### A new legend begins

After 35 years of outstanding global sucess, the classic NSK EX handpiece series has now evolved into an new stage. - NSK FX handpiece series - a modernization of the EX series. The traditional NSK simple design technology, functional reliability, durability, and cost effective pricing still remains, but FX has been updated to an integrated design in response to modern demands.

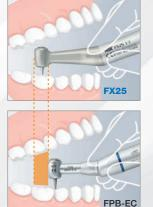
#### "Stress-free" form

All-round visibility: The super slim neck and body with ultra mini head supply expansive operation views and superior visibility of even hard-to-reach areas in the oral cavity. User-friendliness: You'll enjoy maximum accessibility during procedures thanks to the slim, perfect balance and ergonomic grip, cutting down on the stress asociated with various treatments.



#### Paste Defense System

FX57's head incorporates NSK's original and exclusive dustproof mechanism known as the Paste Defense System. This system prevents polishing paste debris from entering the handpiece, and the DLC coating on the rotor prevents breakage caused by surface abrasions from the polishing paste. These features help to significantly extend the life of the handpiece. (FX57 only)



Maximum accessibility

#### accessory tools provided, helping you save on costs and reduce downtime (FX25, FX23).

**Easy Cartridge Replacement** 

Cartridges are easily replaced with the

5K FX 25 1:10 CE 3 [13] 1001

#### **High-Precision Gears**

The high-precision gears run quiet and are supremely durable, which also reduces uncomfortable vibration.

#### **Push Button Chuck**

NSK original Push Button Chuck allows simple one-touch bur insertion and removal without tools.

#### Hygienic

The seamless and stylish integrated body ensures easy and thorough cleaning after treatment, providing an elevated level of hygienic care.

#### Head Cap

Push button has been designed not to be pushed in mouth and to prevent bur loosening while treatment.

#### Highly Durable against Autoclave

FX series handpieces easily withstand repeated autoclaving at up to 135°C.



ACC - State Walking Concords when the Concords when the second se









### FX series External Water Spray Non-Optic

#### **General Applications Handpiece**

MODEL FX25 ORDER CODE C1052002 1:1 Direct Drive • For CA burs (ø2.35) • Push Button Chuck • Clean Head System • Ball Bearing • Max Speed : 40,000 min<sup>-1</sup> CONTRA-ANGLES



 MODEL FX22
 ORDER CODE C1129

 1:1 Direct Drive
 • For CA burs (\$2.35)

 • Latch type
 • Max Speed : 30,000 min<sup>-1</sup>

MODEL FX15 ORDER CODE C1053002 4:1 Reduction • For CA burs (ø2.35) • Push Button Chuck • Clean Head System • Ball Bearing • Max Speed : 10,000 min<sup>-1</sup>

KER PAID ALL CET DE DEPENDENT

> NSK PUTS 16:1 CEED and a

NSK FX22 1:100 CEE m back num

NSK AZ

NSK PK23 1

MODEL FX75 ORDER CODE C1055002 16:1 Reduction • Miniature Head • For engine files • 360° Rotation • Push Button Chuck • Max Speed : 1,250 min<sup>-1</sup>

MODEL FX57 ORDER CODE C1054002 4:1 Reduction • For screw-in cups and brushes • 360° Rotation • Paste Defense System • w/o Spray • Max Speed : 5,000 min<sup>-1</sup>

MODEL **FX65** ORDER CODE **H1014002 1:1 Direct Drive** • For HP burs (ø2.35) • Clean Head System • Max Speed : 40,000 min<sup>-1</sup>



Prophylaxis Handpiece

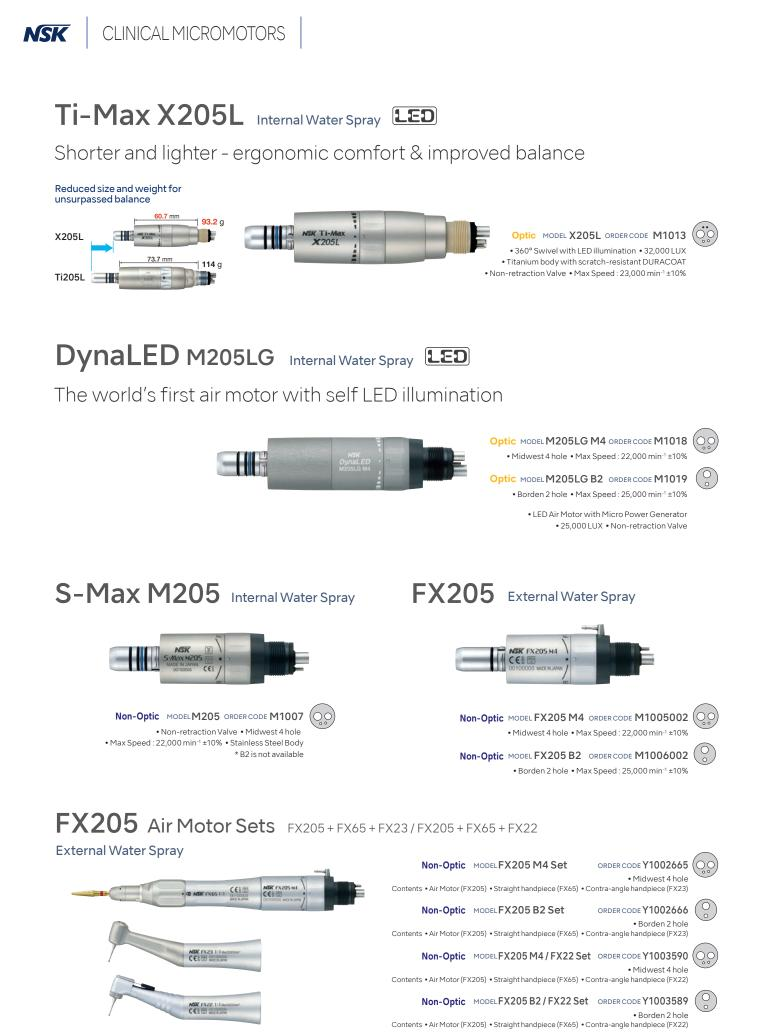


#### Straight Handpiece



ASK PIST 4:1







\* The selected connection (M4 or B2) will be applied to both motor and air turbine.

NLZ

### THE NEW STYLE

THE COMPACT MAKES A BIG CHANGE

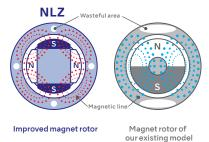




#### Superior\* performance of motor with compact size Compared to our existing model.

#### Powerful

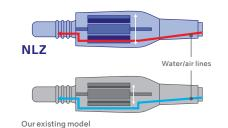
The conventional magnet rotor has been replaced with an improved magnet rotor. More powerful rotation is achieved in the same amount of space by reducing weak magnetic areas.



Improved magnet rotor

Efficient

In this unique technology, the water and air lines that used to bypass the motor have now been integrated with the motor. This new, more efficient configuration makes maximum use of the limited space and is lighter and more powerful than before.



#### **Specs** comparison





### For safer and more efficient endodontic treatment \*NLZEONIY

In addition to the Auto Reverse and Auto Stop functions, a wide range of new features are incorporated for safer and more efficient endodontic treatment.

WaveOne® Gold

#### **Endodontic reciprocating function**

**Reciprocating specialist electric** 

Newly developed reciprocating specialist electric

succeeded in reducing the movement loss during

reciprocating operations. As a result, it is possible to correctly transmit reciprocating actions for a smooth

attachment NLZ Endo. Building on our existing

handpiece development technology, we have

attachment NLZ Endo

endodontic treatment.

Compatible with the Dentsply Sirona Endodontics reciprocating file: WAVEONE® GOLD. WAVEONE®, from Dentsply Sirona, sets new standards in Endodontics, by bringing simplicity to the root canal shaping procedure, using only one NiTi instrument per root canal in most cases. The global shaping time is thus decreased by up to 40% versus a traditional continuous rotary technique. The new NLZ Endo motor has a reciprocating function which allows to work in the WAVEONE® reciprocating mode. A large rotating angle in the cutting direction provides high efficiency, whereas a smaller angle in the reverse direction allows the WAVEONE® file to safely progress along the canal path, whilst reducing the risk of a screwing effect and file breakage.

25 20 15

NI Z Endo

#### Endo torque calibration function

Cutt

Performing the "Contra-Check Function" shown in the left also enables torque calibration. This function measures the no-load current values and corrects the torque accordingly, resulting in greatly enhanced safety in endodontic treatment.

\* This function cannot completely absorb the individual difference of the actual motor and contra-angle.

#### Safety functions Contra-Check Function (Proprietary to NSK)

"Contra-Check Function" helps detect abnormalities caused by deterioration of the electric attachment and insufficient maintenance before use. Our advanced function is the result of NSK's relentless pursuit of safe treatment. \*NSK's Ti-Max Z, X and S-Max M electric attachments are compatible with "Contra-Check Function".

existing model B

(option) 6:1 Reduction

Product-by-product SPEC

existing





No error. Please continue to use as it is.



Maintenance (lubrication) required



Repair required

The motor is operable but its rotor

will automatically slow down and

stop if the "Contra-Restriction Function" is on.



Repair required The motor becomes forcibly inoperable.

### NLZ E

#### Complete Set Optic

MODEL NLZ E S230

ORDER CODE Y1004004

NLZ E U (Control Unit & Main Unit)

- NE180 (AC adaptor)
- NLZ (Motor)
- NLZ CD (Motor Cord)
   NLZ U BRACKET

### NLZ Endo

Endodontic Handpiece 6:1 Reduction



#### Specifications :

- Unit Dimension Control Unit : W 76 × D 87.1 × H 63.4 mm • Dimension Main Unit : W 146 × D 75 × H 48 mm
  - Dimension Main Unit : W 146 × D 79
     Power Supply : AC 230 V 50/60 Hz
  - Programs : General Application Mode / 6 programs
    - Rotary Endo Mode / 6 programs

Motor • Motor Type : Brushless Micromotor

- Max Torque : 4.2 Ncm
   Endodontics Torque : 0.3-6.0 Ncm (Depending on gear ratio)
- Motor Speed : 100-40,000 min<sup>-1</sup>
- Dimension : ø22 × H 68.8 mm
- Weight : 59 g (motor only)
- Light : White LED



#### Non-Optic MODEL NLZ Endo ORDER CODE C1130

Max Speed : 1,000 min<sup>-1</sup> (Input Max Rotation Speed of the Motor : 6,000 min<sup>-1</sup>)
 Engine Files (@2.35) \*For Rotary Endo Mode
 Wave-One Reciprocating Files (@2.35) \*For Recipro Endo Mode
 Head Size : @8.6 × H 11.3 mm • Push Button Chuck

Rotate iteratively

in various angles

# NLX nano LED BRUSHLESS

### A new generation of micromotor as Well balanced as an air turbine

NLX nano has been designed to minimize weight and size to improve the balance of instrument and motor in the hand of the clinician, reducing fatigue during prolonged procedures. Despite its small size and light weight, the NLX nano is as powerful as traditional micromotors and offers wider range of speeds. Its 180° Vector Control assures smooth and stepless control over the entire speed range. Thanks to LED illumination, it now delivers 32,000 LUX\*, natural daylight quality light and assures clearer vision, reducing fatigue during operation. Feel our quality of NLX nano micromotor.

1:5

Wider clinical applications

NLX nano covers a wide speed range and

is compatible with your existing optic and

non-optic contra-angles. Combined with

a wide range of contra-angles, it covers a speed range of 100–200,000 min<sup>-1</sup>, to

1,000 2,000 2,500

make it suitable for any applications.

Z10L 16:1

Z25L 1:1

95L

#### More than 25% shorter and 20% lighter

NSK TI-MAX 1951

Thanks to NSK know how, NLX nano has been designed to reduce weight by 20% and size by more than 25% compared with the current NSK micromotor. Despite its smaller size and lighter weight, NLX nano is as powerful and offers the same speed range as the current brushless NSK clinical micromotors.



HER NUX NOTO


#### Perfect balance

The balance of the motor and instrument combined has been dramatically improved as the weight and size of NLX nano has been reduced drastically. The overall length of instrument and NLX nano micromotor are almost the same as the length of air turbines and couplings, thus enabling practitioners use contra-angles and NLX nano micromotors just like the use of air turbines.



#### High torque, smooth rotation and minimal vibration

Thanks to the NSK 180° Vector Control System, the NLX nano realizes smooth and stepless control over the entire speed range and assures high power. It reduces noise and vibration to the lowest level, resulting in improved comfort for patients and clinicians.



#### Autoclavable and maintenance free brushless micromotor

The micromotor can be repeatedly autoclaved up to 135°C (with autoclave plug and motor cap). It is brushless micromotor that requires no brush replacement.



(Micromotor only)






### Built-in Product for Dental Chair Unit



#### **Built-in Product Line-Up**

- Micromotor
- Ultrasonic Scaler
- External Control Panel



### (Built-in) Micromotor

NLXplus Optic Internal Water Spray

Electric Micromotor Integrated System BRUSHLESS

Speed : 100-40,000 min<sup>-1</sup>, Torque : 4.0 Ncm, with Endo Function

Subject to supply approval



### NLXnano Optic Internal Water Spray

Electric Micromotor Integrated System BRUSHLESS

Speed : 1,000-40,000 min<sup>-1</sup>, Torque : 3.4 Ncm • Please contact NSK dealer for installation inquiry





Electric Micromotor Integrated System BRUSH

Speed : 1,000-40,000 min<sup>-1</sup> • Please contact NSK dealer for installation inquiry



### (Built-in) Ultrasonic Scaler

### Varios 170 Optic / Non-Optic iPiezo engine LED

#### Integrated Multi Function Ultrasonic Scaler

#### Specifications

• Power Supply	: AC 24 V ±10% (or DC 24-36 V)
<ul> <li>Frequency</li> </ul>	: 28-32 kHz
<ul> <li>Max. Output</li> </ul>	: 11 W
<ul> <li>Dimensions</li> </ul>	: W 63 x D 54 x H 26 mm
<ul> <li>Unit weight</li> </ul>	: 59 g



	MODEL	ORDER CODE	CONTENTS	
Varios 170LUXS1 without Potentiometer & 3 Mode Select Switch	VA170LUXS1	Y1001351	<ul> <li>Built in module • Handpiece</li> <li>Handpiece cord</li> <li>3 Scaling tips (G4, G6, G8)</li> <li>3 x Tip replacement wrench with torque limiter</li> <li>Sterilization case</li> </ul>	
Varios 170S1 without Potentiometer & 3 Mode Select Switch	VA170S1	Y1001352		
Varios 170LUXS2 with Potentiometer & 3 Mode Select Switch	VA170LUXS2	Y1001441		
Varios 170S2 with Potentiometer & 3 Mode Select Switch	VA170S2	Y1001442		
VA170LUX-NAS with G2/4/6 without Sterilization Case, only with 1 Tip Wrench, without Potentiometer & 3 Mode Select Switch	VA170LUXNAS	Y1001916	Built in module      Handpiece     Handpiece cord	
VA170-NAS with G2/4/6 without Sterilization Case, only with 1 Tip Wrench, without Potentiometer & 3 Mode Select Switch	VA170NAS Y1001898		<ul> <li>3 Scaling tips (G2, G4, G6)</li> <li>1 x Tip replacement wrench with torque limiter</li> </ul>	
	Varios 170S1 without Potentiometer & 3 Mode Select Switch Varios 170LUXS2 with Potentiometer & 3 Mode Select Switch Varios 170S2 with Potentiometer & 3 Mode Select Switch VA170LUX-NAS with G2/4/6 without Sterilization Case, only with 1 Tip Wrench, without Potentiometer & 3 Mode Select Switch VA170-NAS with G2/4/6 without Sterilization Case,	Varios 170LUXS1 without Potentiometer & 3 Mode Select Switch       VA170LUXS1         Varios 170S1 without Potentiometer & 3 Mode Select Switch       VA170S1         Varios 170LUXS2 with Potentiometer & 3 Mode Select Switch       VA170LUXS2         Varios 170S2 with Potentiometer & 3 Mode Select Switch       VA170LUXS2         Varios 170S2 with Potentiometer & 3 Mode Select Switch       VA170S2         VA170LUX-NAS with G2/4/6 without Sterilization Case, only with 1 Tip Wrench, without Potentiometer & 3 Mode Select Switch       VA170LUXNAS         VA170-NAS with G2/4/6 without Sterilization Case, only with 1 Tip Wrench, without Sterilization Case, only WA170-NAS with G2/4/6 WITHON Sterilization Case, only WA170-NAS WITH G2/4/6 WITHON Sterilization Case, only WA170-NAS WITH G2/4/6 WITHON Sterilization Case, only WITH G2/4/6 WITHON SterilizAtion Case, only WITH Case	Varios 170LUXS1 without Potentiometer & 3 Mode Select SwitchVA170LUXS1Y1001351Varios 170S1 without Potentiometer & 3 Mode Select SwitchVA170S1Y1001352Varios 170LUXS2 with Potentiometer & 3 Mode Select SwitchVA170LUXS2Y1001441Varios 170S2 with Potentiometer & 3 Mode Select SwitchVA170S2Y1001442Varios 170S2 with Potentiometer & 3 Mode Select SwitchVA170S2Y1001442VA170LUX-NAS with G2/4/6 without Sterilization Case, only with 1 Tip Wrench, without Potentiometer & 3 Mode Select SwitchVA170LUXNASY1001916VA170-NAS with G2/4/6 without Sterilization Case, only with 1 Tip Wrench, without Sterilization Case,VA170NASY1001808	

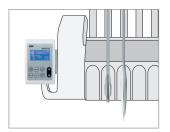
### Multi Control Panel for Built-in System

### Multi-Control Panel for built-in system

# Integrated into existing equipment with the latest leading edge technology

#### Features

- User friendly LCD display and interface to select settings.
- Visual identification on the display is possible even during operation of the handpiece.
- Up to 8 programs (motor only).
- Supports 5 languages (English, Espanol, Italiano, Francais and Deutsch).



#### The Integrated System

Electric Micromotor Integrated System (NLX BF) and Multi Function Ultrasonic Scaler (Varios 170) can be controlled with the system.





#### Multi Pad Complete Sets

MODEL Multi Pad ORDER CODE Y1001845

MODEL Multi Pad Auto-Select ORDER CODE Y1001846

Contents • Multi Pad Unit • Angle Plate (Mounting bracket) • Screws

#### Specifications

<ul> <li>Input voltage</li> </ul>	: DC +12 V
<ul> <li>Input connect</li> </ul>	: 100 mA
<ul> <li>Max. output power</li> </ul>	: 1.2 W
Dimensions	: W 95 x D 138 x H 31 mm



## Varios Combi Pro

### Two Maintenance Systems in One

Combining ultrasonic scaling and powder therapy for more effective and comfortable oral hygiene and biofilm control.



# Innovative new design enables clinicians to safely and efficiently combine two applications

#### Two systems in one

NSK has combined ultrasonic treatment and powder therapy into a single professional treatment unit that streamlines procedures and saves time and space.

### Automatically sets powder therapy functions for supragingival or subgingival applications

The clinician simply attaches the relevant powder chamber, and the unit automatically selects the functions for supragingival or subgingival applications. This prevents selection errors.

#### Independent unit and chamber

The detachable chamber and handpiece make it possible to easily switch between supragingival and subgingival applications and make the unit extremely user and maintenance friendly.

#### No more clogging

By keeping the control unit, handpiece and handpiece hose separate the risk of powder blockages inside the unit has been completely eliminated. The components carrying powder and water are all easily accessible for maintenance and service.

#### Keeps both powder types separate

Separate chambers, handpieces, and handpiece hoses for supragingival and subgingival procedures eliminate the risk of powder mixing or powder entering the control unit.

### Easy Maintenance

#### Auto-cleaning function

Easy maintenance

chamber are easy to disassemble.

Auto-cleaning automatically cleans the handpiece and hose after powder or ultrasonic applications. During the cleaning cycle, the display shows the time remaining to complete the process which takes approximately 45 seconds from start to finish.





#### **Powder function**

Following treatment, simply press the auto-cleaning button to discharge water from the hose and handpiece to prevent possible powder blockages.

#### **Ultrasonic function**

Press the auto-cleaning button to flush the handpiece, tip and handpiece cord tip. This lowers the risk of corrosion especially when corrosive irrigants have been used.

#### Smooth surfaces for easy cleaning

The body is seamless and smooth, making it easy to remove powder residues. The display material has been treated with a scratch resistant coating.

#### Powder particle comparisons

The nozzle, handpiece, handpiece hose and



Conventional sodium bicarbonate powder Average particle diameter : 73 µm Scanning electron microscope image

magnification of 150×



FLASH pearl (calcium carbonate) Average particle diameter : 54 µm Scanning electron microscope image magnification of 150×



Perio-Mate Powder (glycine)

The fine Perio-Mate Powder is ideal for periodontal pocket treatment.

Average particle diameter : 25 µm Scanning electron microscope image magnification of 150× 73 Sodium bicarbonate 54 (calcium carbonate)

> Perio-Mate Powder (glycine)

#### **Optional PERIO-SYSTEM**

MODEL Varios Combi Pro Perio Set ORDER CODE Y1003042

Contents

PERIO-CHAMBER • PERIO-Hose • PERIO-Handpiece
 Perio-Mate Nozzle tip • Perio-Mate Nozzle tip remover
 Perio-Mate powder



#### Varios Combi Pro Basic Set

MODEL Varios Combi Pro Basic Set ORDER CODE Y1002843

#### Contents

- PROPHY-Handpiece with 60° Nozzle
- PROPHY-Hose 
   PROPHY-CHAMBER
- FLASH pearl (5pcs. x 15 g sachets) • Maintenance kit • VA2LUX-Handpie
- VA2LUX Hose 3 Scaling tips
- Sterilization case
- Irrigation bottle (400 mL) Foot control

#### Specifications

Power Supply : AC 100-240 V 50/60 Hz
 Frequency : 28-32 kHz
 Dimensions : W 225 x D 290 x H 162 mm
 (including chamber)

• Unit weight : 2.6 kg (except attachment) • Bottle volume : 400 mL

#### Accessories

MODEL FLASH pearl ORDER CODE Y900693

Stylishly packaged in a handy, original box.
Contains 100 x 15 g sachets



#### MODEL FLASH pearl (Bottle) ORDER CODE Y900698

• 4 bottles packed in a box

- Comes with a measuring cup for your convenience
- Each bottle contains 300 g



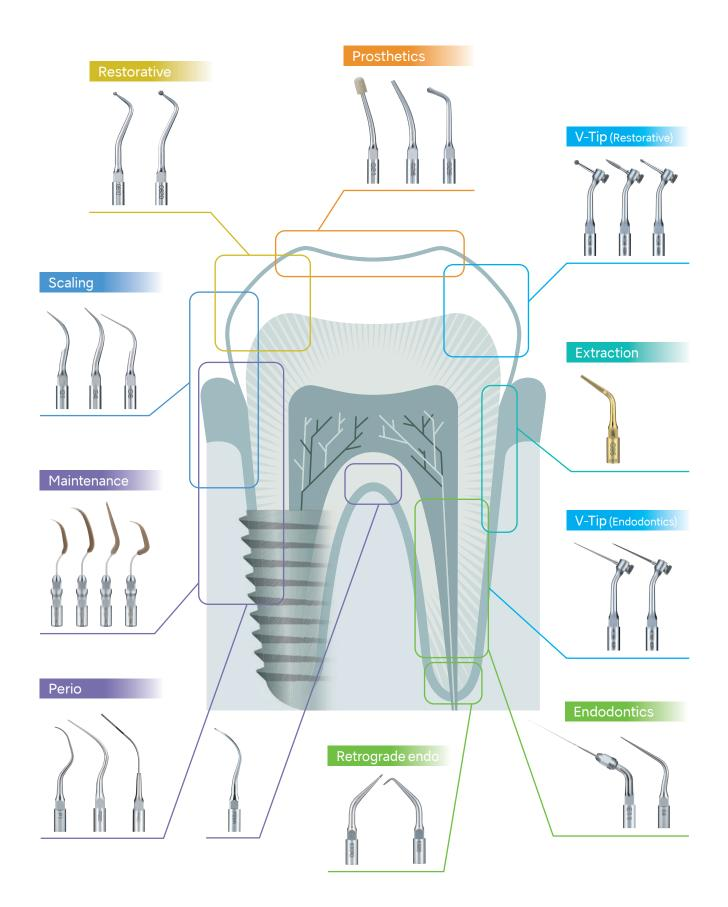
#### **Multi-Foot Control**

NSK extensively researched foot movement and sensory feeling when developing the Multi-Foot Control to enable clinicians to operate the unit hands-free to facilitate uninterupted procedures. Just using the foot the user can switch ultrasound or powder modes on or off and chang power settings. Combined with a hanger, this offers complete hands-free operations.



Please scan the QR code to access the Varios Scaler Tip Guide.

NSK offers a wide choice of varios ultrasonic scaler tips for clinical applications.



# Varios 970 Optic / Non-Optic iPiezo engine LED

### Multifunction portable unit for extreme versatility

Stylish compact all-in-one unit for Periodontic, Endodontic, Scaling, MI applications and Implant maintenance. Convenient large capacity bottles of 400 mL of the same solution each or different solutions with independent pumps. The all Varios feature the latest developments in piezo technology; The iPiezo engine from NSK assures stable output by automatically adjusting to the optimum frequency depending on the loading of the tip.

#### **Features**

- Easily changeable solution bottles
- Designed for easy on site maintenance
- Touch control mode indicator Perio, Endo, General Mode
- Clear power display for 10 power and irrigation flow setting
- Easy to use memory function to store user settings
- Touch control irrigation status selection. Choose between dry operation, bottled solutions or external water supply
- Dual water adjustment controls for bottled or external water

#### Large LED display

All operating parameters are clearly displayed on the large LED display controlled by easily recognizable buttons.



#### 360° foot control

Varios Foot Control can be operated easily from any angles.



#### Auto cleaning mode

The Auto Cleaning Mode flushes the tubing, handpiece and tips at the push of a button when required. The two channels can be flushed independently



#### Sterilization case

Specifications

The handpiece, tips and tip wrenches can be sterilized together for your convenience.

#### Varios 970 Complete Sets



#### Optic Varios 970 Optic Complete Set

MODEL VA970 LUX (230V) ORDER CODE Y1001168

Non-Optic Varios 970 Non-Optic Complete Set MODEL VA970 (230V) ORDER CODE Y1001175

Power Supply	: AC 230 V 50/60 Hz
<ul> <li>Frequency</li> </ul>	: 28-32 kHz
<ul> <li>Max.output</li> </ul>	: 11 W (G mode)
Dimensions	: W 160 x D 270 x H 190 mm
	(including bottle)
<ul> <li>Unit weight</li> </ul>	: 2.1 kg (except attachment)
Bottle volume	: 400 mL (x 2 bottles)

#### Contents

- Control unit 
   Handpiece • Handpiece cord
- 3 Scaling tips (G4, G6, G8) Foot control (FC-70)
- 2 x Irrigation bottles
- 3 x Tip wrench with torque limiter • AC cord
- Sterilization case



## Varios 570 Optic / Non-Optic iPiezo engine LED

### Compact and versatile

Varios 570 offers three power modes selectable to the tip connected to the handpiece; "G"(general), "E"(endo) and "P"(perio). Power level can be fine-turned within the range of given power mode. In particular, P mode offers minimal yet steady power for more effective periodontic treatment.





NSK's advanced technology, iPiezo engine<sup>®</sup>, ensures stable frequency by automatically adjusting to the optimum frequency for each of the many tips available to give you an excellent, tactile feel.

This innovative technology assures an optimal and stable power output by automatically monitoring the loading of the tip and adjusting it accordingly.

#### Well balanced, slimmest and lightest handpiece with LED illumination



Non-Optic Handpiece VA2-HP



NSK LED delivers natural daylight quality light, bringing significant advantages to the way you work.



The extremely slim Varios 2 handpiece allows excellent accessibility and high visibility is ensured, offering more comfortable use. The handpiece can be repeatedly autoclaved up to 135°C and processed in a thermo disinfector.



Varios 2 Handpiece

Competitor

Varios 570 Complete Sets



#### Optic Varios 570 Optic Complete Set

MODEL VA570 LUX (230V) ORDER CODE Y1001273

Non-Optic Varios 570 Non-Optic Complete Set MODEL VA570 (230V) ORDER CODE Y1001269

#### Specifications

- Power Supply : AC 100-240 V 50/60 Hz
- Frequency Max. output : 28-32 kHz
- 11 W (G mode) • Dimensions : W 160 x D 135 x H 65 mm
- Unit weight : 430 g

#### Contents

- Control unit with Handpiece cord AC adaptor • Handpiece
- Water filter set
- Water supply connector
- Foot control (FC-70)
- 3 Scaling tips (G4, G6, G8)
- Tip wrench with torque limiter

### Varios 370 Optic / Non-Optic iPiezo engine LED

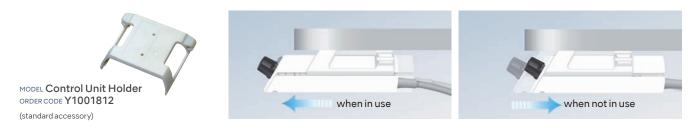
# Compact multipurpose control unit at your fingertips

Varios 370 has been especially developed to offer a compact, portable control unit allowing easy installation into any dental unit. It is simple to operate and suitable for a variety of clinical procedures.





#### Varios 370 units installation examples





Under or on the doctor table with Control Unit Holder



On the dental console arm with Stand Model Z254 (optional)



Behind or beside the doctor table with Mounting Bracket Model Z259 (optional)

#### Varios 370 Complete Sets



ptic Varios 370 Optic Complete Set
------------------------------------

MODEL VA370 LUX (230V)	ORDER CODE Y1001343

 Non-Optic
 Varios 370 Non-Optic Complete Set

 MODEL VA370 (230V)
 ORDER CODE Y1001340

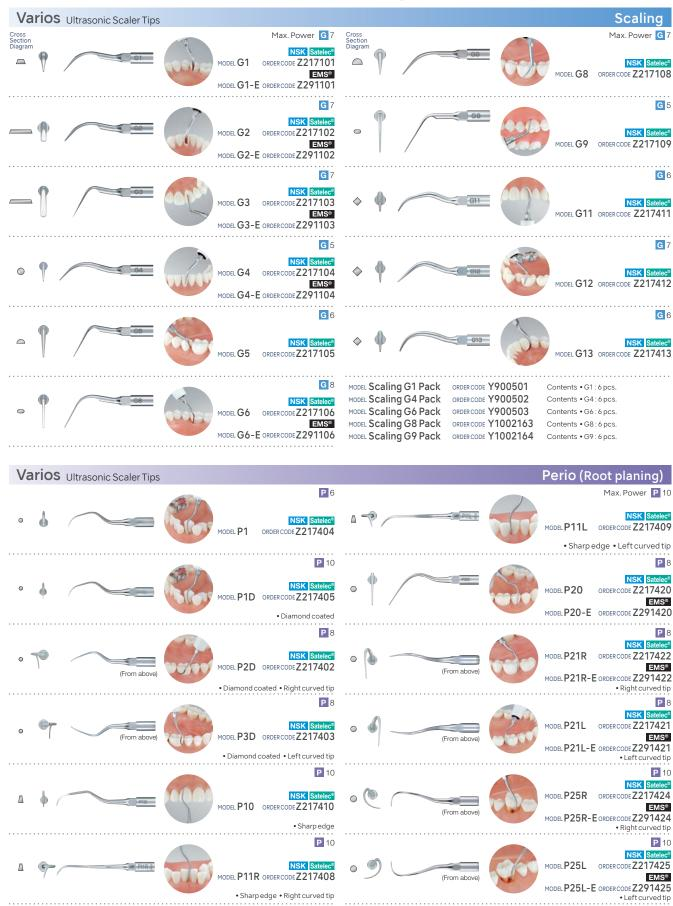
#### Specifications

Power Supply	: AC 100-240 V AC 50/60 Hz
Frequency	: 28-32 kHz
<ul> <li>Max.output</li> </ul>	: 11 W (G mode)
Dimensions	: W 80 x D 115 x H 32 mm
	(without knob and cord)
• Unit weight	: 430 g (without attachment)

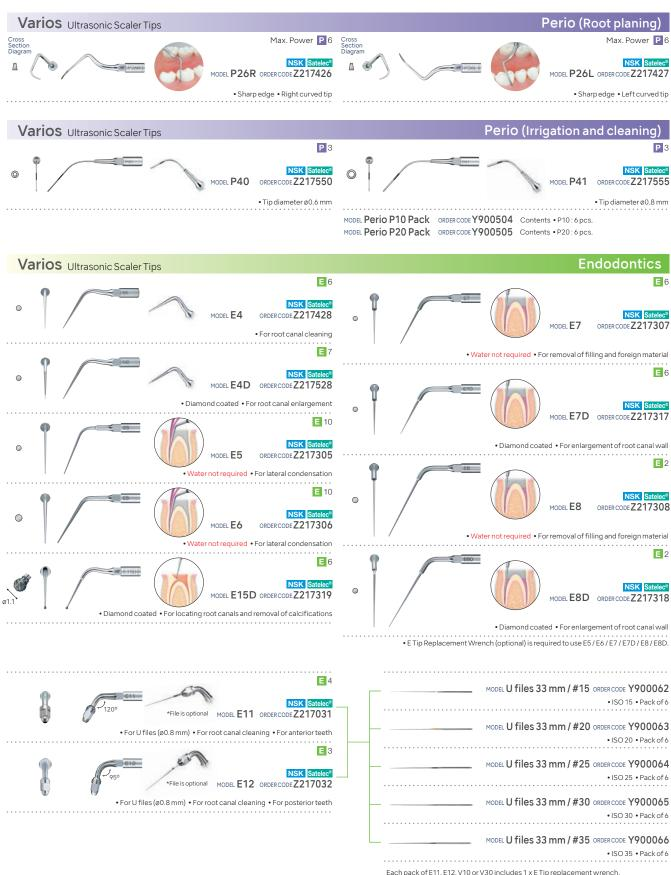
#### Contents

- Control unit with Handpiece
- cord • Control Unit Holder
- AC adaptor Handpiece
- Handpiece Holder
- Water filter set • Foot control (FC-71)
- Foot control (FC-71)
  3 Scaling tips (G4, G6, G8)
- Tip wrench with torque limiter

## Varios Ultrasonic Scaler Tips

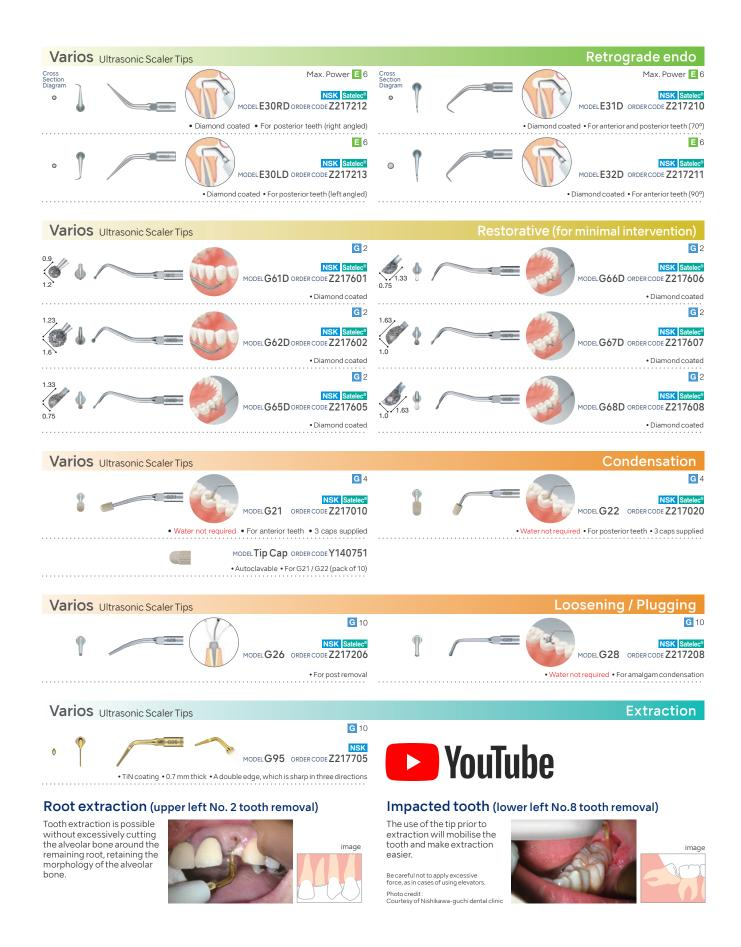


36




Each pack of E11, E12, V10 or V30 includes 1 x E Tip replacement w Replacement wrench is not included when ordering other tips. Please order the replacement wrench separately in this instance.





## Varios V-Tip System Line-Up

NSK Varios V-Tip holder system is innovative, multi-functional and economical. The V-Tip holder is a separate component to the actual cutting tips and can be easily and inexpensively replaced. NSK V-Tip holder system offers the flexibility and expandability to meet the wide requirements for multi-purpose clinical applications.



Varios Ultrasonic Scaler Tips		Restorative (for caries removal)
9.0 0 [ 8.0 0	C 6 2.6 MODEL V-S1 ORDER CODE Y900161 0.8	G 6 MODEL V-S33 ORDER CODE Y900163 • Stainless Tip • Pack of 3
o 1.1]	C 4 MODEL V-S3 ORDER CODE Y900162 • Stainless Tip • Pack of 3	🔽 ΥουΤυρο



## Varios V-Tip System Line-Up

Each pack of E11, E12, V10 or V30 includes 1 x E Tip replacement wrench. Replacement wrench is not included when ordering other tips. Please order the replacement wrench separately in this instance.

NSK Satelec® MODELV30 ORDER CODE Z217030



ncludes E Tip replacement wrench • For Varios series



										1	3	Ę	21				
															•	h	n

Varios Ultrasonic Scaler Tips		Endodontics
	Max. Power 5 MODEL V-S50 ORDER CODE Y900169	Max. Power  5 Model V-S50D order code Y900173
	• For root canal cleaning 17 mm • Pack of 3	Diamond coated      For root canal enlargement 17 mm     Pack of 3
	S     MODELV-S51 ORDER CODE Y900170      • For root canal cleaning 23 mm • Pack of 3	MODEL V-S51D ORDER CODE Y900174 • Diamond coated • For root canal enlargement 23 mm • Pack of 3
	E 5 MODELV-S52 ORDER CODE Y900171 • For root canal cleaning 26 mm • Pack of 3	MODEL V-S52D ORDER CODE Y900175 • Diamond coated • For root canal enlargement 26 mm • Pack of 3
	ODELV-S53 ORDER CODE Y900172      For root canal cleaning 32 mm • Pack of 3	• Diamond coated • For root canal enlargement 32 mm • Pack of 3

**Perio-Control** 

C III MIC OUT		NSK
V10 042	MODEL V10	ORDER CODE Z217041

Plastic Tip is not included 
 Includes E Tip replacement wrench 
 For Varios series

Varios Ultrasonic Scaler Tips				Maintenance
Cross Section		Max. Power P 6	Cross Section	n Max. Power P 6
Diagram	MODELV-P10	order code ¥900184	Diagram	MODELV-P12 ORDERCODE Y1002167
	• Pack of 3	• V10 holder is not included	_	• Pack of 3 • V10 holder is not included
(From above)		P 6		₽ 6
	MODELV-P11R	ORDER CODE Y1002165		MODELV-P26R ORDER CODE Y1002168
• Right cu	urved type • Pack of 3	• V10 holder is not included		Right curved type     Pack of 3     V10 holder is not included
(From above)		P 6		P 6
	MODELV-P11L	ORDER CODE Y1002166		MODELV-P26L ORDER CODE Y1002169
• Left cu	urved type • Pack of 3	• V10 holder is not included		Left curved type      Pack of 3      V10 holder is not included



For the maintenance of prostheses and implants. Produced from special material to allow safe debridement without causing damage to metals and implants.

#### Varios Ultrasonic Scaler Tips

#### Application PERIO



For prostheses or imprant maintenance



NSK Satelec® MODEL Perio Kit A

Contents • P1D, P2D, P3D, P10 : 1 pc. each • Tip holder : 1 pc.

Perio-Control Tips

V10 V-tip holder: 1 pc.
 V-P11R, V-P11L, V-P12, V-P26R, V-P26L

MODEL Starter Kit

MODEL Perio Kit B

• P20, P25R, P25L : 1 pc. each • Tip holder : 1 pc.

Contents

Contents

:1 pc. each

Furcation and curved root face

ORDER CODE Y900144

NSK Satelec® ORDER CODE Y900145

NSK Satelec®

ORDER CODE Y1002606

For posterior root canal irrigation

For anterior root canal irrigation

4 kinds of retrograde root filling tips

Application MINIMAL INTERVENTION

Ū.

Starter kit for minimal intervention -with V-Tip holder

#### Application ENDODONTICS

MODEL Endo Kit E11 ORDER CODE Y900146

MODEL Retro Kit

Contents E11: 1 pc. 120° angle holder for anterior teeth
E Tip replacement wrench: 1 pc.
U files 33 mm #15, #20, #25, #30, #35 : Pack of 6 each size

#### NSK Satelec® MODEL Endo Kit E12 ORDER CODE Y900147

**Tip Kits** 

NSK Sate

Contents El12: 1 pc. 95° angle holder for posterior teeth E Tip replacement wrench : 1 pc. U files 33 mm #15, #20, #25, #30, #35 : Pack of 6 each size

ORDER CODE Y900149

Contents • E30RD, E30LD, E31D, E32D : 1 pc. each • Tip holder : 1 pc.

MODEL MI Starter Kit ORDER CODE Y900150 Contents • V30 V-tip holde r : 1 pc.

E tip replacement wrench: 1 pc. • V-G70, V-G71, V-G72: 1 pc. each • V-S1, V-S3, V-S33: 1 pc. each • V-G77, V-G78, V-G79: 1 pc. each

**ORAL HYGIENE** 


## NSK Satelec®





## Ti-Max S970 series Air Scalers

• Titanium Body with Scratch Resistant DURACOAT • 3 level Power Ring • Frequency of oscillation : 5,800-6,200 Hz • Cellular Glass Optics • Includes 3 tips (S1, S2 & S3), Tip Wrench (CR-20) and Tip Cover (L)



## Air Scaler Tips

Air Scaler Tips for S970 / AS2000		Scaling
	MODEL S1 ORDER CODE Z252411  • Universal Type	MODEL S2 ORDERCODE Z252413  • Sickle Type
	MODEL S3 ORDER CODE Z252412  • Perio Type	
Air Scaler Tips for S970		Perio
	MODEL S10 ORDER CODE Z252420 • Universal Type Slim Line	MODEL S21R ORDER CODE Z252442  • Root planing (Right curved tip)
	MODEL S20 ORDERCODE Z252441  • Root planing (Straight tip)	MODEL S21L ORDER CODE Z252443  • Root planing (Left curved tip)
Air Scaler Tips for S970		Restorative (for minimal intervention)
	MODEL S65D ORDERCODE Z252465 • Diamond coated	MODEL S67D ORDER CODE Z252467 • Diamond coated
	MODEL S66D ORDERCODE Z252466	MODEL S68D ORDER CODE Z252468  • Diamond coated
Air Cooley Tire		
Air Scaler Tips for S970		Restorative (for preparation of crown cores)
	MODEL S81D ORDERCODE Z252469 • Diamond coated	enz model S86D order code Z252460 • Diamond coated
	MODEL S82D ORDER CODE Z252462  • Diamond coated	MODEL S71D ORDER CODE Z252471
state and the state of the stat	MODEL S83D ORDER CODE Z252461  • Diamond coated	MODEL S72D ORDER CODE Z252472  • Diamond coated



## Air Scaler V-Tip System Line-Up

MODELS35 ORDER CODE Z252015	
Plastic Tip is not included • Includes E Tip replacement wrench	
- reside ripis for included - includes E ripieplacement wiend	
Air Scaler Tips for S970 Perio-Control	Maintenance
	MODEL V-P12 ORDER CODE Y1002167
Pack of 3 • S35 holder is not included	Pack of 3 • S35 holder is not included
(Fromabove) WODELV D11D OPERAGOE V1002165	MODEL Perio-Control Tips Air Scaler Kit
	• S35 holder:1 pc. • V-P10, V-P11R, V-P11L, V-P12 : 1 pc. each • Includes E Tip replacement wrench
Right curved type      Pack of 3      S35 holder is not included	• SSS holder. i pc. • v-+ iu, v-+ iik, v-+ iiz. i pc. each • includes E ripreplacement wiench
(From above) MODEL V-P11L ORDER CODE Y1002166	
Left curved type • Pack of 3 • S35 holder is not included	
MODEL S75 ORDER CODE Z252035	Each pack of \$35 or \$75 includes 1 x E Tip replacement wrench.
Includes E Tip replacement wrench	Replacement wrench is not included when ordering other tips. Please order the replacement wrench separately in this instance.
Air Scaler Tips for S970 / AS2000	Restorative (for minimal intervention)
0.8 0.8 0.8 0.8 0.8 0.8 0.0 0.0 0.0	1.0 • Diamond coated • Pack of 3
o 1.2 ] → MODEL V-G71 ORDER CODE Y900119	
• Diamond coated • Pack of 3	1.5 • Diamond coated • Pack of 3
Ø 1.6 MODELV-G72 ORDER CODE Y900120	MODEL Assorted Tip Kit ORDERCODE Y900158
• Diamond coated • Pack of 3	• V-G70, V-G71, V-G72, V-G75, V-G76 : 1 pc. each
	Postorativo (for finishing / trimming / polishing)
Air Scaler Tips for S970 / AS2000	Restorative (for finishing / trimming / polishing)
4.5 MODELV-G77 ORDER CODE Y900165	#1.2 MODEL V-G79 ORDER CODE Y900167
• Diamond coated • Normal Grade • Pack of 3	Diamond coated • Super Fine Grade • Pack of 3
4.5 MODEL V-G78 ORDER CODE Y900166	MODEL Assorted Tip Kit
o 1.2     • Diamond coated • Fine Grade • Pack of 3	ORDER CODE <b>Y900168</b> • V-G77, V-G78, V-G79 : 1 pc. each
Air Scaler Tips for \$970/A\$2000	Restorative (for caries removal)
	2.6 MODEL V-S33 ORDER CODE Y900163
• Stainless Tip • Pack of 3	• Stainless Tip • Pack of 3
MODELV-S3 ORDER CODE Y900162	MODEL Assorted Tip Kit
o 1.1 MODEL V-SS ORDERCODE 1 900 102 • Stainless Tip • Pack of 3	order.code <b>Y900164</b> • V-S1, V-S3, V-S33 : 1 pc. each
- stallies rip + rack of 3	

Endodontics	Air Scaler Tips for S970 / AS2000
MODEL V-U30 ORDER CODE Y900180	MODELV-U15 ORDER CODE Y900177
• V-file Irrigation 23 mm #30 • ISO30 • Pack of	• V-file Irrigation 23 mm #15 • ISO15 • Pack of 6
MODEL V-U35 ORDER CODE Y90018	MODELV-U20 ORDER CODE Y900178
• V-file Irrigation 23 mm #35 • ISO35 • Pack of	• V-file Irrigation 23 mm #20 • ISO20 • Pack of 6
	MODELV-U25 ORDER CODE Y900179
	V-file Irrigation 23 mm #25 • ISO25 • Pack of 6

# PowderTherapy

### For long lasting, beautiful and healthy teeth

						<b></b>	-0
			Prophy-Mate neo	Varios C	ombi Pro	Peri	o-Mate
Solution	)			Prophy	Perio		
Powder			FLASH	pearl		Perio-N	1ate Powder
Therapy	area	S	Supragingival		Supragi (Gingival		Subgingival
		Heavy pigmentation and Stain	$\checkmark$				
Remov	valof	Light pigmentation and Stain	$\checkmark$			$\checkmark$	,
		Biofilm (Plaque)	$\checkmark$			$\checkmark$	,
		Enamel (Inter-proximal areas, fissures and crevices)	$\checkmark$			$\checkmark$	,
		Dentine				$\checkmark$	,
		Root surfaces				$\checkmark$	,
Useon		Restorations material				$\checkmark$	,
		Implant surfaces				$\checkmark$	,
Indicatio	ons	Orthodontic appliances	$(\checkmark)$ *depends on material	of the bracket		$\checkmark$	,



## Prophy-Mate neo

## Air powered tooth polishing system

Enhanced Prophy-Mate neo unites form and functionality for easier use. Excellent weight balance and a lightweight, compact powder chamber make Prophy-Mate neo comfortable to hold, while the original NSK handpiece connection swivels 360° even under strong air pressure. Effortless operation shortens time for treatment of plaque and stains. 60° and 80° nozzles are available.



#### Ergo-comfort design

Lightweight, compact design and well-considered weight balance enable easy handling for minimised hand and wrist fatigue, helping to ensure thorough treatment.

## Simple one-touch connection

The Prophy-Mate neo is designed for a one-touch attachment to NSK couplings and other major coupling brands. The handpiece also can be attached to the powder case with one-touch operation.

## Easy detachable nozzles with 60° and 80° $\,$

Selectable 60° and 80° nozzles maximise the cleaning ability. 60° nozzle works especially well for molar area and occluding surface and 80° nozzle for anterior tooth.



#### Smooth, easy 360° swivel

W-Mate nec

NSK Proph

Twin joints rotate smoothly 360° degrees for easy operability, responding flexibly to minute fingertip movements with effortless adjustment of the nozzle angle.







#### Improved polishing power

With NSK original twin nozzles, greater polishing power is realized. With powerful jet, cleaning time is greatly shortened thus reduces treatment time.




## FLASH pearl CLEANING POWDER

#### Sparkling results every time

FLASH pearl, a cleaning powder for Prophy-Mate neo, is a spherical particulate powder designed to roll smoothly over tooth surfaces and penetrate all corners for rapid cleaning. The spherical shape of the powder granules lessens the likelihood of damage to teeth and soft tissue while removing stains and plaque quickly and safely. \* Adverse reactions to this product are rare.



#### Spherical granules remove residues from every corner



FLASH pearl

Conventional Sodium bicarbonate powder

#### MODEL FLASH pearl ORDER CODE Y900693

 Stylishly packaged in a handy original box

• Contains 100 x 15 g sachets



#### MODEL FLASH pearl (Bottle) ORDER CODE Y900698

4 bottles packed in a box

 Comes with a measuring cup for your convenience • Each bottle contains 300 g



#### FLASH pearl roll smoothly over tooth surfaces



FLASH pearl avoids surface damage



Conventional Sodium bicarbonate is aggressive

#### Prophy-Mate neo Complete System

MODEL	ORDER CODE	RCODE	
PMNG-PTL-P	Y135029	for NSK Coupling	
PMNG-KV-P	Y135030	for KaVo® LED Coupling	
PMNG-SR-P	Y135031	for Sirona <sup>®</sup> LED Coupling	
PMNG-WH-P	Y135032	for W&H <sup>®</sup> Roto Quick	

Contents • Handpiece with 60° nozzle head

• 5 pcs. x 15 g sachets of FLASH pearl cleaning powder • Maintenance kit



\*Couplings are not included





## Perio-Mate Biofilm Eraser



## Powder therapy, supragingival and subgingival



Perio-mate offers a gentle solution in the cleaning of biofilm and light stains. Unlike the harshness of a scaler, especially in those hard to reach areas, the Perio-mate has also been effective in preventing peri-implantitis and mucositis.

#### Efficient professional care that's kind to teeth. It is easy to install powder therapy alongside existing facilities.

• The "handy type" can be connected to the chair unit during use in one action.

• The nozzle tip is designed for safety and operability.

The powder flow channel is short and direct with low risk of blockage.

• Fast and effective biofilm removal.

#### **Reduction of bacteria**

The air-polish process with Perio-Mate Powder (glycine-based) results in significantly better bacterial reduction than manual plaque removal.

1.	8 [log]						
	1.6	$\vdash$					
*	1.4	$\vdash$					
F	1.2	$\vdash$					
of	1.0	$\vdash$					
ion	0.8	$\vdash$					
uct	0.6	$\vdash$					
red	0.4	$\vdash$					
Mean reduction of CFU*	0.2	$\vdash$					
÷	0						
2	0		Glycine Powder	Ir	Hand strumer	nt T	No Freatment

\*CFU:Colony forming units

Petersilka GJ, Tunkel J, Barakos K, Heinecke A, Häberlein I, Flemmig TF. Subgingival plaque removal at interdental sites using a low-abrasive air polishing powder.J Periodontol. 2003 Mar;74(3):307-11.

#### Optimized using powder flow analysis

Turbine development technology uses accumulated fluid analysis which allows 'spraying' that takes into account the powder flow in the pocket. It is not mono-directional, rather the flow is even and

all-directional, minimising soft-tissue damage and subgingival plaque and biofilm can be removed efficiently. With respect to potential damage, powder (air) and water are separately discharged onto periodontal tissue.

#### Powder flow volume adiustment

The Perio-Mate's convenient Powder Control Ring makes fine-tuning powder flow simple and intuitive with quick fingertip adjustments. In addition to easily controlling and stopping the flow of powder in this way, you can cleanse the treatment area from , biofilm uninterruptedly.

#### Powder particle comparisons



Conventional sodium bicarbonate powder

Average particle diameter : 73 µm Scanning electron microscope image magnification of 150×

#### Product maintenance

The user can easily disassemble the nozzle, handpiece and powder case. Powder clogging is unlikely when handled and maintained correctly but is easy to manage by following the maintenance guidelines and the relevant accessories included with the product. All the parts of the handpiece (other than the nozzle tip) can be repeatedly cleaned ultrasonically or sterilized in an autoclave.



#### Smooth 360-degree rotation for safe and accurate operation

The handpiece can easily be rotated using the fingertips even while performing complex operations. The nozzle tip allows easy access to difficult to reach areas, and does not adversely affect neighbouring teeth and contours.



#### Slim nozzle facilitates operation in the narrow confines of the oral cavity

The long, narrow nozzle shape is designed to allow easy access to areas that require inserting the handpiece at an angle, such as between molars.



The fine Perio-Mate Powder is ideal for periodontal pocket treatment.

#### Perio-Mate Powder (glycine)

Average particle diameter : 25 µm Scanning electron microscope image magnification of 150×

#### Perio-Mate Powder

- Subgingival airpolishing powder.
- Principal ingredient is glycine, an amino acid present in proteins.
- Highly water soluble to prevent subgingival retention.
- Lower Mohs hardness than dentin. \*Glycine ranks 2 on the Mohs hardness scale, while dentin is 2 to 2.5.
- Average powder particle diameter is 25 μm.

MODEL Perio-Mate Powder ORDER CODE Y900938 • Contents : Two bottles (160 g each)

#### Perio-Mate Nozzle Tip

- Disposable
- Sterile
- Individually packaged

MODEL Perio-Mate Nozzle Tip ORDER CODE Y1002741

• Contents : 40 nozzles



Coupling Lineup		*Couplings are not included		
MODEL	ORDER CODE			
PER-PTL-P	Y1002654	for NSK Coupling		
PER-KV-P	Y1002655	for KaVo® Coupling		
PER-SR-P	Y1002656	for Sirona® Coupling		
PER-WH-P	Y1002657	for W&H® Roto Quick		
PER-M4-P	Y1002659	for connect direct to the handpiece tubing MIDWEST		
PER-B2-P	Y1002660	for connect direct to the handpiece tubing BORDEN		

Contents

Handpiece • Powder case • Nozzle tip (40 pcs) • Maintenance kit • Perio-Mate Powder 160 g ×1

49





## Supragingival

Removal of plaque biofilm from the gingival margin (up to approximately 3 mm inside the pocket)

In use

🔁 YouTube

\*Detach nozzle tip

#### Removal of plaque biofilm at interdental and gingival margin

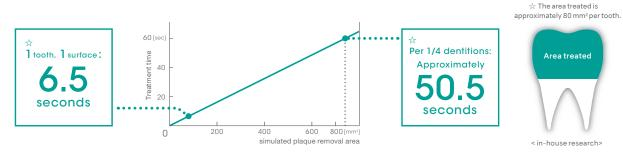


Before

- Easier to remove biofilm plaque and minor stain around supragingival and gingival margin.
- Enable to remove plaque and biofilm from crowded dentition, interdental and pit and fissure, where hardly accessed with lubber cups.
- Removal of minor stain attached extensively.
- Cleaning around dental implants and prosthetic restorations.
- Less of burden to teeth and gums due to non-contact method.
- Less of burden to prosthetic restorations.

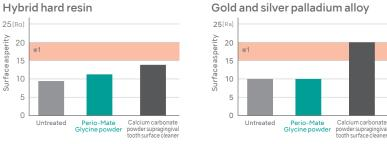
#### Fast and effective removal capability

Biofilm on teeth surface can be removed in app. 50.5 seconds per 1/4 dentition.



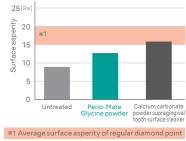
#### Observation of the treated area at 200-fold with a confocal laser microscope\*

Surface of prosthetic restorations can be treated without damages.



Source: Oral Health Engineering, School of Oral Health Care Sciences, Tokyo Medical and Dental University

#### Titanium alloy



\* CLSM Lasertec



## Subgingival

Removal of biofilm in periodontal pocket from 3-6 mm below the gingival margin

#### Removal of biofilm in dental pocket

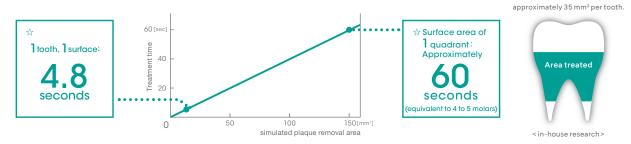


\_

- Before
- Biofilm in the periodontal pocket can be removed in approximately 60 seconds per quadrant.
- Deposits can be removed without direct contact with almost none of the extensive biofilm and plaque adhesion remaining and the results are effective. It is possible to clean areas the tip cannot reach with the powder injection effect.
- Optimized the flow of powder based on fluid analysis.
- Compared to other maintenance equipment, less biofilm and plaque remains with wide powder dispersal, even in areas that cannot be seen.
- Smooth powder injection ensures gentle treatment in the periodontal pocket.
- Flexible plastic nozzle tip design ensures accessibility and is gentle to the pocket.

#### Fast and effective removal capability

Biofilm in the periodontal pocket can be removed in approximately 60 seconds per quadrant.



1. Used for SPT (supportive periodontal therapy) for pockets around 6mm that result from periodontal disease.\*

- 2. Spraying each tooth for 20 seconds (5 seconds per surface) is best to eradicate subgingival biofilm inside delicate periodontal pockets.\*
- 3. Reciprocal motion of the nozzle tip and fine circular movements are vital to remove biofilm effectively.

In use

☆The area treated is

<sup>\*</sup> Flemmig TF, Hetzel M, Topoll H, Gerss J, Haeberlein I, Petersilka G., Subgingival debridement efficacy of glycine powder air polishing., J Periodontol. 2007 Jun;78(6):1002-10., Petersilka GJ, Steinmann D, Häberlein I, Heinecke A, Flemmig TF., Subgingival plaque removal in buccal and lingual sites using a novel low abrasive air-polishing powder., J Clin Periodontol. 2003 Apr;30 (4):328-33.



## ENDO-MATE TC2 CORDLESS ENDODONTIC HANDPIECE WITH TORQUE CONTROL AND AUTO REVERSE

## Smarter and safer

#### Advantages

ENDO-MATE TC2

(230V)

• MPAS-F16R Head

Contents

ORDER CODE Y1001047

**Complete MPAS Set** 

MODEL ENDO-MATE TC2 MPAS

• ENDO-MATE TC2 Motor • Battery charger

- Slim Head and neck assures higher visibility
- Large LCD panel and access-friendly key
- Lightweight, ergonomic design
- Smart Auto Reverse & Alarm Function
- 5 programs for different file systems
- Last program settings can be memorized
- 90 min. quick charge with non-contact type charger

#### **ENDO-MATE TC2 Complete Sets**

#### ENDO-MATE TC2 **Complete Set**

MODEL ENDO-MATE TC2 (230V) ORDER CODE Y1001027

#### Contents

NER HP CE

• MP-F16R Head • ENDO-MATE TC2 Motor Battery charger

#### Specifications

- Power Supply : AC 230 V 50/60 Hz and Battery pack Number of Programs : 5
   Max. Torque : 4 Ncm (when using 20:1 head) Charge/Continuous use: 90 min / 1.2 h (depending on workload)
   Speed range : 100-2,250 min<sup>-1</sup> (With 20:1, 16:1, 10:1, 4:1 geared heads)

YouTube#1

#### ENDO-MATETC2 without Head Set

MODEL ENDO-MATE TC2 without Head Set (230V) ORDER CODE Y1001316

P

00

I C

Contents

- ENDO-MATE TC2 Motor
- Battery charger



### ENDO-MATE DT ENDO MICROMOTOR WITH TORQUE CONTROL AND AUTO REVERSE

## Ultra-slim & compact handpiece

ENDO-MATE DT is smart enough to memorise exact speed and torque settings for up to 9 Ni-Ti files from all major suppliers. Its auto-reverse features 3 working modes – auto-reverse on, auto-stop, auto-reverse off. The motor reacts when load reaches the preset level of torque. With on-off switch, it offers flexibility of pedal-free operation (optional foot control unit available), while providing convenience of full portability with two-way power supply, either AC or battery driven.

#### For All Popular Brands of Ni-Ti Files

Up to 9 program settings (speed and torque etc) can be stored in the memory at the touch of a button. To switch between stored programs, simply press the program button.

Rotation Speed (min <sup>-1</sup> )	Gear Ratio	Torque Level (Ncm)
2,000 -13,000	1:1	
500-3,200		0.1-0.3
100-650	20:1	0.8-6.5

(ENDO-MATE DT & ENDO-MATE AT)



#### **ENDO-MATE DT Complete Sets**

#### ENDO-MATE DT with 20:1 Head

MODELENDO-MATE DT (230V) ORDER CODE Y141121

#### Contents

• Control unit • Motor and cord • AC adaptor • Handpiece stand • MP-F20R head (20:1)

Specifications

#### ENDO-MATE DT Complete MPAS Set

MODEL ENDO-MATE DT MPAS Set (230V) ORDER CODE Y1001161

#### Contents

Control unit 
 Motor and cord
 AC adaptor
 Handpiece stand
 MPAS-F20R head (20:1)

#### ENDO-MATE DT without Head

MODEL ENDO-MATE DT W/O (230V) ORDER CODE Y141124

NSK

Contents • Control unit • Motor and cord

AC adaptor 
 Handpiece stand

Power Supply : AC 230 V 50/60 Hz and Battery pack
Number of Programs : 9 • Max. Torque : 7 Ncm (when using 20:1 head)
Charge/Continuous use : 5 h / 2 h (depending on workload)
Speed range : 100-13,000 min<sup>-1</sup> (with 20:1, 4:1, 1:1 geared heads)
Dimensions : W 92 x D 148 x H 124 mm
Weight : Unit 456 g / Motor handpiece & cord 92 g



## ENDO-MATEAT ENDO MICROMOTOR WITH TORQUE CONTROL AND AUTO REVERSE

NDO-MATE AT

## Economical yet evolved version of the Legendary DT

The legendary world's best seller ENDO-MATE DT has been evolved into new economical version with ATtractive pricing.

#### **Features**

- Same endo function as ENDO-MATE DT
- Featuring new FX Head
- Compatible with DT Heads as optional
- Operative with AC Adaptor only
- No rechargeable battery, No recharging function

#### Compact stylish control pad

Endodontic procedures are expedited and accuracy is assured due to features such as the non reflective LCD screen - designed for full visibility and delivering immediate confirmation of control settings. The clear icon system is designed to confirm operator confidence when changing settings prior to a procedure.



MODEL iFX75 ORDER CODE C1098 Miniature Head 
 Stainless Steel Body 
 360° Rotation

• For Ni-Ti files (ø2.35) • Push Button Chuck • 16:1 Reduction



#### **ENDO-MATE AT Complete Sets**

#### ENDO-MATE AT with 16:1 Head

MODEL ENDO-MATE AT (230V) ORDER CODE Y1002190

Contents

• Control unit, Motor Handpiece • iFX75 head (16:1) • Handpiece stand • AC Adaptor

#### Specifications

**ENDO-MATE AT without Head** 

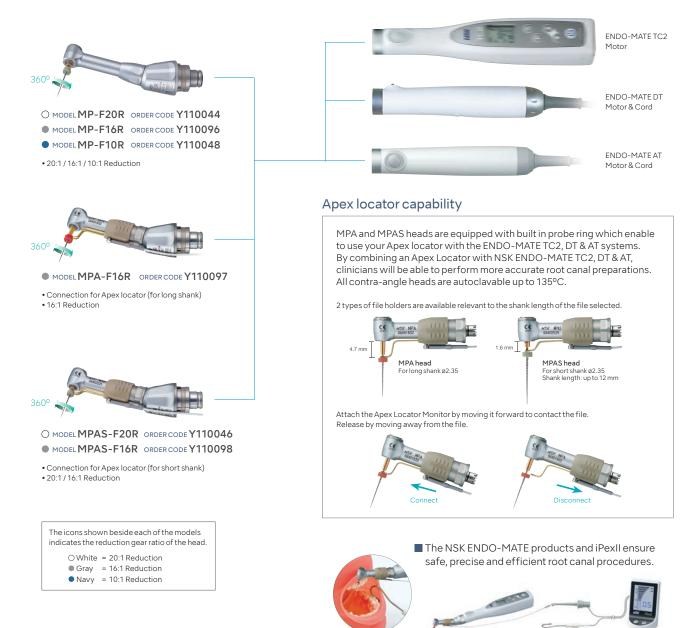
MODEL ENDO-MATE AT W/O (230V) ORDER CODE Y1002784

Contents Control unit, Motor Handpiece 
 Handpiece stand • AC Adaptor

 Power Supply: AC 230 V 50/60 Hz • Number of Programs : 9 • Max. Torque : 7 Ncm (when using 20:1 head)
 Speed range : 100-13,000 min<sup>-1</sup> (with 20:1, 4:1, 1:1 geared heads) • Dimensions : W 268 x D 230 x H 103 mm • Weight : 342 g (including Motor handpiece)

### ENDO-MATE TC2, ENDO MATE DT and ENDO-MATE AT Heads

• For Ni-Ti files (ø2.35) • Push Button Chuck



## Two kinds of alarm sound for safer and efficient treatment (ENDO-MATE TC2)

At about 50% of the preset torque, alarm activates.	50%		Alarm
At about 75% of the preset alarm activates.	torque, 75%		
When load reaches the pres file stops and Auto reverse	set torque, the rotating mode activates.	MAX F	Auto Reverse On !
0 Pres	set Torque Level	100 (%)	

## Suitable for use with most major brands of Ni-Ti files

Rotation Speed (min <sup>-1</sup> )	Gear Ratio	Torque Level (Ncm)
200-900	10:1	0.2-2.2
140-550	16:1	0.3-3.0
100-450	20:1	0.4-4.0



## iPexII ADVANCED APEX LOCATOR

# Auto-detects the apex accurately in any condition, dry or wet

Based on the results of numerous clinical trials and verification tests, NSK created **SmartLogic**, a next-generation Apex Locator compatible with diverse tooth forms, and that provides superior accuracy in detecting the root apex. At the biologically crucial root apex - the Zone of Precision - the iPexII is able to provide a clear and accurate image of the file tip's location on its LCD panel.

#### Features

- High-precision root canal measurement generated by using SmartLogic
- Auto-detects the apex accurately in any conditions, dry or wet
- A stylish and compact body consuming very small space
- Three different alert sounds depending on the location of the file tip, ensuring precise procedures
- A three-colour LCD panel with very low reflectivity, allowing clinicians to accurately and instantly monitor procedure progress
- Energy saving and low operation cost



#### Compact and stylish body

Lightweight and with a base just 6 cm in diameter, the iPexII can be set up quickly and used in virtually any environment. The LCD panel is pitched at the ideal angle that allows clinicians to easily monitor conditions without distraction, ensuring safe and smooth root canal procedures.

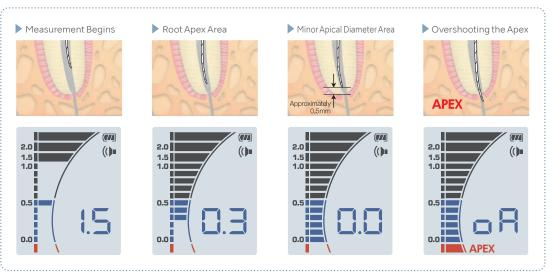


The display panel is easily viewable from an operating stance and also minimizes reflectivity, while maintaining the clinicians focus on the procedure.

## Next-generation SmartLogic controller

NSK's SmartLogic controller combines two advanced technologies to accurately analyse signals. iPexII SmartLogic technology removes virtually all signal interference from the root canal itself to precisely detect the location of the apex.

- iPexII SmartLogic alternates between two separate frequencies to take measurements. By reducing the noise that interferes with signal analysis, it generates a high-precision wave system that does not require a filtering circuit.
- iPexII SmartLogic uses the whole wave system to analyse the extracted frequency. This produces steady measurement analysis even under varying conditions in the root canal while retaining a constant link to file insertion progress.



The three-colour LCD visual monitor screen

#### Monitoring the canal depth

For integration into Endodontic instruments (ENDO-MATE TC2 / ENDO-MATE DT / ENDO-MATE AT / Contra-angle) The NSK endodontics products and iPexII ensure safe, precise and efficient root canal procedures.





#### **iPexII Complete Set**

MODEL iPexII Complete Set ORDER CODE Y1002208

Contents • Control unit • iPexII Probe (1.8 m) • iPexII File Clip (3 pcs.) • Lip Hook (3 pcs.) • AAA manganese dry batteries (3 pcs.) • iPexII Tester

Specifications

Power Supply	: For 1.5 V AAA (LR03 or R03) batteries
Continuous use	: Approx. 60 hours
<ul> <li>Dimensions</li> </ul>	: W 60 x D 60 x H 86 mm
<ul> <li>Weight</li> </ul>	: 76 g (unit without batteries)
	5(



## VIVA ace Mobile Dentistry System

## WHEREVER POSSIBLE.

For more comfortable & more advanced home visits for dental treatment

## YouTube#1 SouTube#2 SouTube#3

YouTube#4

#### Quick set up and storage

Set up and storage is straight forward, simple and quick, making work more efficient and easier. The instrument holders and arm can be set at 4 different levels. Remove the handpieces for easy storage.




#### Highly functional portable dental system just like a treatment centre

Excellent efficiency and safety are achieved via both the intuitive and highly visible large LCD control panel and the superb functionality provided by each individual instrument. A high functionality system just like a treatment centre.

#### High functionality micromotor

#### Full endodontic functionality





#### Ideally suited for all requirements of state of the art dentistry

	Rotation speed (min-1)	
General mode	1,000-40,000	4.0
Endodontic mode	100-5,000	0.3~3.0

#### Multipurpose ultrasonic scaler

#### Comprehensive tip range



#### NSK iPiezo ultrasonic engine

Provides the appropriate power at the tip end adapting to tooth conditions for firm or soft tartar. Safe scaling is possible even when removing hard tartar.

#### Adjustable working positions

#### **Foot controls**

#### For treatments performed by just one practitioner

The micromotor, ultrasonic scaler and suction can be switched ON/OFF using one foot control in Sync mode.



Micromotor, Scaler & Suction

#### For treatment performed by 2 operators, 1 dentist/hygienist and 1 dental nurse

Switch micromotor, ultrasonic scaler and suction ON/OFF using two foot controls. The two in combination lets the dentist concentrate on operating the micromotor and scaler.





MODEL VIVA ace 230 Complete Set ORDER CODE Y1003773 Contents • VIVA ace 230 Basic Set • VIVA ace Motor Kit • VIVA ace Scaler Kit

#### Specifications (Control Unit)

- Dimensions : W 462 × D 298 × H 284 mm
- Unit weight : 8.6 kg
- Power supply : AC 100-240 V 50/60 Hz
- Power source input : 130 VA



#### MODEL VIVA ace 230 Basic Set ORDER CODE Y1003774

Contents

- Control Unit AC Cord Foot Control (FC-76S)
   Foot Control (FC-70S) Top Case V-ace Vacuum Hose Set
   V-ace Vacuum Bottle Set V-ace Vacuum Nozzle\* (10)

 V-ace Water Bottle Set 
 V-ace 3 way Syringe Set Shoulder Belt

\*Design is subject to change

#### MODEL VIVA ace Motor Kit ORDER CODE E1040002 Contents

 Motor NLX plus Motor Cord Motor Cap Protection Plug



#### MODEL VIVA ace Scaler Kit ORDER CODE E351006







Portable Micromotor Unit

VIVAsupport 2

Irrigation and Saliva Ejection System

## Wherever possible

## **VIVAMATE G5**

#### Internal spray LED micromotor

The compact size micromotor has been specifically developed for mobile dentistry and weights only 148 g (w/cord) and features internal spray and LED light. In spite of its portability, it performs like an in-surgery system meeting a wide range of clinical requirements and is compatible with your existing contra-angles and straight handpieces\* helping you to manage the cost of a mobile dentistry set-up. \* Conformable to ISO3964.



I Danka Contraction

#### Foot Control (Optional)

Conveniently adjust the motor speed by depressing the pedal of the foot control without taking your eyes of the treatment.

MODEL FC-76M ORDER CODE Z1082002

## VIVAsupport 2

#### **Excellent portability and mobility**

The light weight, compact and durable carrying case can accommodate VIVAsupport 2 connected not only to accessories, including the control unit and bottles for irrigation and suction, but also VIVAMATE G5 and Varios 370 NSK's light weight (only 3.5 kg\*) VIVAsupport 2 solution makes mobile dentistry easy and convenient. \*VIVAsupport 2 Complete Set



#### Purpose built for optimum usability

The built in tray has specific holders for the micromotor, ultrasonic scaler and saliva ejector. At the same time the tray provides space for handpieces, burs, hand instruments and accessories during transport. VIVAsupport 2 provides an ergonomic, flexible and safe treatment environment for mobile dentistry.



#### Significant decrease in set-up time

Because clinicians' time is so valuable NSK has made sure that the set-up time of VIVAsupport 2 is minimal. VIVAsupport 2's design allows for treatment to commence almost as soon as the transport case is opened. Only a few simple steps are required to get the system ready for treatment.



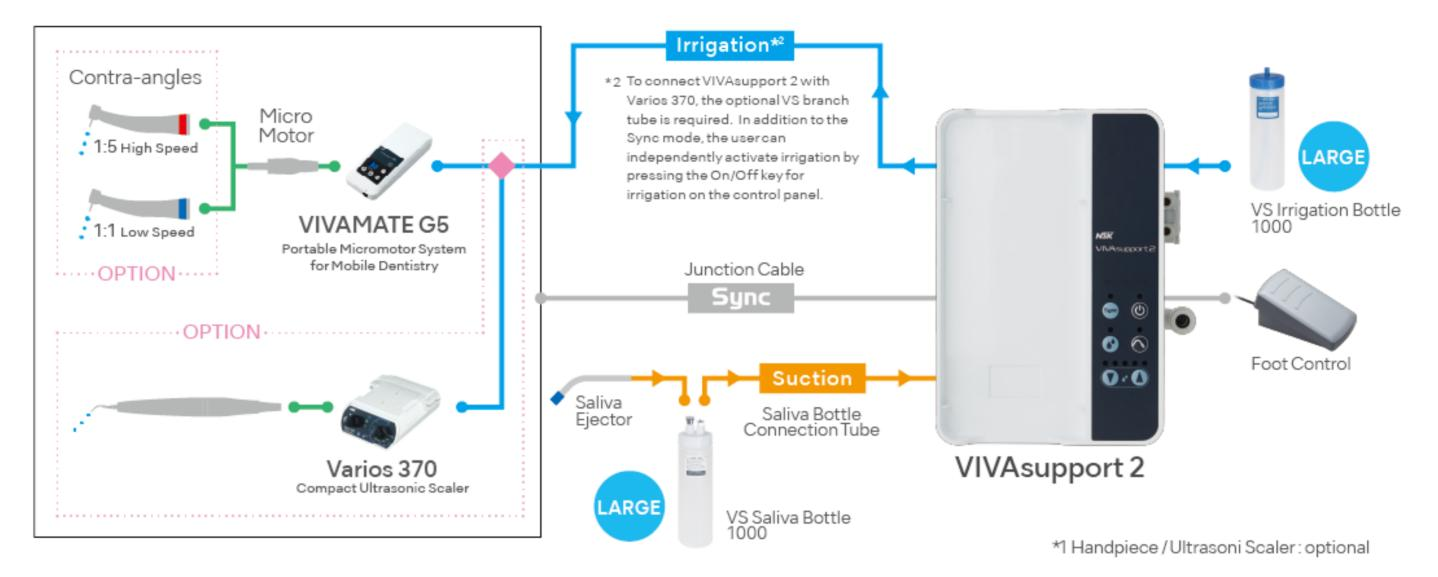
#### Large-capacity bottles for irrigation and suction

The capacities of both irrigation and suction waste bottles are 350 mL, enough for prolonged treatment. Tubes and connections can be easily assembled and dis-assembled. The dedicated bottles, which can be easily maintained, meet the needs of mobile dentistry.



## SYNCHRO MODE Synchronization with the irrigation function (Sync mode)

When VIVAsupport 2 is combined with VIVAMATE G5, which is equipped with an internal spray LED micromotor, and Varios 370, compact ultrasonic scaler, the user can operate (turn on / off) the irrigation function in synchronization with the motor and scaler, using the foot control (optional). The user can easily adjust and select between five levels of irrigation depending on clinical requirements by using the Irrigation Adjustment Key.



### VIVAMATE G5 Complete Set **LED**

#### MODEL VIVAMATE G5 230V SET ORDER CODE Y1002801

Contents • Control unit • Handpiece Stand • Motor (including Motor Cord) • AC Adaptor • AC Cord • Carrying case

Specifications	[Control Unit]	<ul> <li>Dimensions: W72 x D180 x H 36 mm</li> <li>Weight: 370 g</li> <li>Buttery recharge time: appx. 2 hours.*</li> <li>Buttery contentious drive time: appx. 1 hour.*</li> </ul>	[]	<ul> <li>Dimensions : Ø22 x L 68.6 mm</li> <li>Weight : 148 g (include Motor cord)</li> <li>Speed : 3,000-30,000 min<sup>-1</sup></li> <li>Torque : 3 Ncm (30,000 min<sup>-1</sup> while rotating)</li> </ul>
----------------	----------------	---	----	---

### VIVAsupport 2 Complete Set



#### MODEL VIVAsupport 2 ORDER CODE Y1002802

Contents •VIVAsupport 2 Control unit • AC adaptor • AC Cord

•VS Irrigation Bottle Set 400 •VS Saliva Bottle Set 400 • Junction Cable •VS Irrigation Tube •VS Saliba Tube • Saliva Tube
 •VS Irrigation Pump • Disposable Saliva Ejector (Pack of 10) • Tube Clamp Set (Pack of 6) •VS Saliva Bottle connection Tube

Saliva Drain Tube 
 VS Carrying Case 
 VS Tray

Specifications

- Power Supply: AC 100-240 V 50/60 Hz
   Battery recharge time : appx. 2 hours.\*
- Battery contentious drive time : appx. 2 hour.\*
- Capacity of tank : 350 mL (for irrigation and saliva ejection)
- Suction of the pump: 300 mL/min
- Dimensions : W147 x D188 x H 98 mm (VIVAsupport 2 Control unit) W 460 x D 265 x H 233 mm (VS Carrying Case)
- Weight : 3.5 kg (VIVAsupport 2 Complete Set)

\*Varies depending on usage situations.

## VIVAMATE G5+VIVAsupport 2 Long Bottle Set

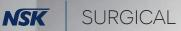


#### MODEL VIVAMATEG5+VIVAsupport2 230V ORDER CODE Y1002987

- •VIVAMATE G5 Control unit •VIVAsupport 2 Control unit Handpiece Stand Motor (including Motor Cord)
   •AC Adaptor x 2 (for VIVAMATE G5 and VIVAsupport 2) AC Cord x 2 Foot Control (FC-76M) Carrying case
  - •VS Long irrigation /saliva Bottle (1,000 mL) Junction Cable •VS Irrigation Tube •VS Saliba Tube Saliva Tube
  - •VS Irrigation Pump Disposable Saliva Ejector (Pack of 10) Tube Clamp Set (Pack of 6) •VS Saliva Bottle connection Tube
  - Saliva Drain Tube 
     VS Carrying Case 
     VS Tray

#### Specifications VIVAMATE G5 VIVAsupport 2 Power Supply: AC 100-240 V 50/60 Hz [Control Unit] Battery recharge time : appx. 2 hours.\* Power Supply: AC 100-240 V 50/60 Hz Battery contentious drive time : appx. 2 hour.\* Dimensions: W72 x D180 x H 36 mm Capacity of tank : 1,000 mL (for irrigation and saliva ejection) Weight: 370 g Suction of the pump : 300 mL/min Battery recharge time : appx. 2 hours.\* Dimensions : W147 x D188 x H98 mm (VIVAsupport 2 Control unit) Battery contentious drive time : appx. 1 hour.\* W 460 x D 265 x H 233 mm (VS Carrying Case) [Micromotor] Weight: 3.5 kg (VIVAsupport 2 Complete Set) Dimensions : ø22 x L 68.6 mm Weight: 148 g (include Motor cord) Speed: 3,000-30,000 min<sup>-1</sup> Torque : 3 Ncm (30,000 min<sup>-1</sup> while rotating)

\*Varies depending on usage situations.



## Surgic Pro

# The professional choice

NSK offers advanced technology to greatly enhance clinical performance. Surgic Pro is compact, lightweight and powerful to reliably deliver everything that professionals demand.

YouTube#2

NSK

## 🔁 YouTube #3

Advanced

irrigation pump

quiet during operation.

The pump allows easy set-up of

irrigation tubes and is extremely

Surgic Pro



NSK Surgicito Salina

#### Compact body and large LCD display

The compact control unit features a sophisticated design including a large, high visibility backlight LCD panel and intuitive control buttons to contribute a safer and user friendly working environment.

#### Memorises eight different implant systems

The Surgic Pro memorises eight different implant systems and a total of 64 programs. The programmable parameters are gear ratio, speed, rotation direction, torque limit, coolant solution volume and illumination intensity. This is extremely useful when using two or more implant brands. Once you complete programming, simply push a button to call procedures up.

Ti-Max X-DSG20L

#### LED optics for safer, more accurate treatment

YouTube#1

NSK LEDs generate natural daylight-quality light to illuminate the treatment area, enabling more precise surgery and shortened operation times. The lights increase safety because they do not overheat and are long-lasting.



SGL70M



## Calibration

#### NSK's drive for accuracy ensures safe treatment through accurate torque correction



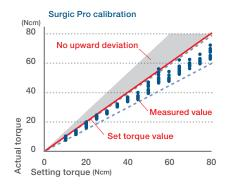
#### Maintaining accurate torque with AHC

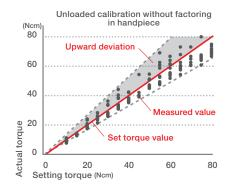
NSK's proprietary Advanced Handpiece Calibration (AHC) ensures the correct torque value required for specific treatments. There is normally a small misalignment between pre-set and actual torque values owing to friction between bearings and contra-angle gear. AHC corrects this misalignment to guarantee accurate torque values.

#### High-precision calibration

Unloaded, loaded and speed level adjustments improve the precision of calibration, which can be according to handpiece usage.

#### NSK's safe calibration approach factors in handpiece usage conditions





#### An advanced surgical motor for demanding clinical environments

- Powerful torque (up to 80 Ncm)
- Wide speed range (200 to 40,000 min<sup>-1</sup>)
- High torque accuracy
- Lightest and smallest micromotor
- LED illumination (over 32,000 LUX)
- Excellent durability
- Autoclavable, thermo-disinfectable and maintenance free brushless design



#### SGL70M / 81.9 mm, 280 g\*

SGL50M / 98.1 mm, 322 g\*

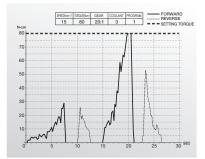
\*Including motor cord

SURGICAL

#### Data Storage Function (\*Surgic Pro\*)

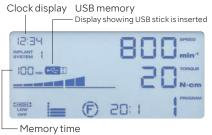
#### Easy treatment data handling

No specific software is required to display CSV or bitmap files. \*File formats: csv or bmp



## Display permanently showing memory status

LCD shows remaining capacity of the built-in memory and the status of USB Stick when inserted.



Display showing capacity can be recorded

#### Data management

Treatment data can be easily accessed and downloaded using a USB stick. Files can be transferred and added to patient records. \*USB memory stick not included.



## Surgic Pro<sup>+</sup> Optic Complete Set with data storage facility



#### Optic Surgic Pro+ Complete Set with X-DSG20L Optic Handpiece

MODEL Surgic Pro+ OPT-D (230V) ORDER CODE Y1002096 Contents

 Control Unit with data storage facility 
 SGL70M LED Micromotor • FC-78 Foot Control • X-DSG20L Optic Handpiece (20:1 Reduction)

• Irrigation tube (5 pcs.) and other accessories

#### Specifications

Control Unit with AHC

- Power Supply : AC 230 V 50/60 Hz
- Max. Pump Output : 75 mL / min Programs : 8 Programs / Implant Systems
- Dimensions : W 268 x D 220 x H 100 mm
- Built in Memory : 100 min (LED Micromotor)

Micromotor

Foot Control Torque: 5-80 Ncm • Motor Speed : 200-40,000 min-1 • Light Power : over 32,000 LUX

 Foot Control Functions : Program Button, Speed Control Pedal Coolant Flow Volume Button Forward / Reverse Button

### Surgic Pro Optic / Non-Optic Complete Sets

• USB I/F : 1 port



#### Specifications

- Control Unit with AHC
- Power Supply : AC 230 V 50/60 Hz
- Max. Pump Output : 75 mL / min

• Programs : 8 Programs / Implant System • Dimensions : W 265 x D 220 x H 100 mm

Micromotor • Torque : 5-80 Ncm

- Motor Speed : 200-40,000 min-1
- Light Power : over 32,000 LUX (LED Micromotor)

Handle Set (Optional)

#### Optic Surgic Pro Complete Set with X-SG20L Optic Handpiece

MODEL Surgic Pro OPT (230V) ORDER CODE Y1001933 Contents

 Control Unit without data storage facility 
 SGL70M LED Micromotor • FC-78 Foot Control • X-SG20L Optic Handpiece (20:1 Reduction) • Irrigation tube (5 pcs.) and other accessories

#### Non-Optic Surgic Pro Complete Set with SG20 Handpiece

MODEL Surgic Pro NON-OPT (230V) ORDER CODE Y1001934 Contents

Control Unit without data storage facility • SG70M Non-Optic Micromotor FC-78 Foot Control • SG20 Handpiece (20:1 Reduction)

• Irrigation tube (5 pcs.) and other accessories

Foot Control Foot Control Functions Program Button, Speed Control Pedal Coolant Flow Volume Button Forward / Reverse Button

#### Foot Control Stay in control



MODEL FC-78 ORDER CODE Z1102001 ORDER CODE Z1102002 • With 2 m cord



MODEL FC-78(3.5) MODEL Handle Set ORDER CODE Z1027001 • With 3.5 m cord

#### **Sterilization Cassette** (Optional)



MODEL SG-CASE ORDER CODE 20001348 • Dimensions : W 281 x D 171.5 x H 47 mm

#### Carrying Case (Optional)



MODEL Carrying Case (Surgic Pro) ORDER CODE Y1001952 • Dimensions W 534 x D 427 x H 207 mm

## Surgic Pro × VarioSurg3

Surgical Micromotor System

Ultrasonic Bone Surgery System

Surgic Pro

- SPEED +

VarioSurg 3

+

## SYNERGY IN IMPLANTOLOGY

NSK

12:31

100-

3

NSK

Two linked surgical systems that use a single foot control. A brand new approach to implant and surgical treatment.

800

50%

(((S)))

-

(F) 20:1

\*

(2)

(P)

((E))

## LINK 2 SYSTEMS

#### Surgic Pro and VarioSurg3 generating synergies through link function

The Link function allows operation between the Surgic Pro oral surgery and implant micromotor system and the VarioSurg3 ultrasonic bone surgery system using a single foot control. A common interface controls each system, allowing synergy in diverse surgical procedures and greatly streamlining treatment. Each system is available separately and is easily linked as required, making the system expandable and very affordable.

## Link function easily connects two systems

The Link function is easy to set up. Just connect the Surgic Pro and VarioSurg3 units with the link cable. The two systems can be installed together using the compact Link Stand.



#### Hands-free program adjustments via foot control

The two systems can be operated using the single foot control which offers hands-free operation of functions such as ultrasonic wave ON/OFF, forward and reverse selection, coolant flow selection and program selection.



## Large and clear display for enhanced safety

The user-friendly display clearly indicates which system is active and ensures safe and accurate operation.

🔁 YouTube



# Surgic AP

# Provides solid performance for surgical and implant procedures

Designed specifically for oral and implant surgery, Surgic AP delivers all the power and performance you ever need for these procedures. 210 watts power and 50 Ncm torque, together with a wide speed range of 200-40,000 min<sup>-1</sup> offers the flexibility and fast response required for a variety of surgical procedures. The compact console is user-friendly, simple to operate and has been specifically designed for the aseptic theatre environment.




#### 8 individual program options

NSK Surgic AP can memorise 8 complete program options. Each program includes speed, torque, coolant flow, and rotation direction. Program settings continue to be stored even when supply power is turned off. Each program setting can be easily modified during operation. To save a program parameter you simply press and hold the Memory button.

#### Large user friendly LCD

The Large LCD display offers immediate recognition of the selected operational program data.



#### Powerful external pump

Surgic AP guarantees you optimum irrigation capacity and simple mounting with an external powerful water pump. The Surgic AP pump is easily detachable and can be repeatedly autoclaved.





#### User friendly foot control

The Surgic AP foot control (FC-55) is simple to operate and conforms to IPX8 - the standard for medical foot control devices and certification for operating theatre use. (forward direction only)

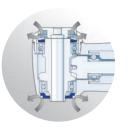


#### S-Max SG20 Contra-angle 20:1 Reduction

- Double sealing system
- Stressless body shape
- Excellent durability

#### SG50MS Micromotor

- Compact, short and lightweight micromotor
- High power 210 W / powerful torque 50 Ncm
- Excellent durability and autoclavability



Double Sealing System



#### Complete Set Non-Optic

### Surgic AP Non-Optic Complete Set With S-Max SG20 Handpiece

#### MODEL Surgic AP (230V) ORDER CODE Y1002184

Contents

- Control Unit 
   Non-Optic Micromotor (SG50MS)
- SG20 Handpiece (20:1 Reduction)
   FC-55 Foot Control (IPX8 certified) Handpiece Stand • Irrigation Tube (5 pcs.) and Other Accessories

#### Specifications

#### Control Unit

- Max. Output/Max. Torque : 210 W / 50 Ncm Power Supply : AC 230 V 50/60 Hz
- Max. Pump Output : 75 mL/min
- Programs : 8 Programs
  Dimensions : W 275 x D 207 x H 101 mm

#### Micromotor (SG50MS) • Motor Speed : 200-40,000 min-• Non-optic

#### • Brushless

Foot Control (FC-55) • Speed Control: Variable • IPX8 certified

#### Carrying Case (Optional)

The NSK Carrying Case can accommodate all Surgic AP components as well as the optional sterilization cassette.



MODEL Carrying Case (Surgic AP) ORDER CODE Y1002197 • Dimensions : W 534 x D 427 x H 207 mm



## Ti-Max X-DSG20L Dismantling Surgical Handpiece



Dismantlable contra-angle handling up to 80 Ncm of torgue




#### Optic MODEL X-DSG20L ORDER CODE C1068 Non-Optic MODEL X-DSG20 ORDER CODE C1067

20:1 Reduction • Titanium Body with Scratch Resistant DURACOAT • Cellular Glass Optics (X-DSG20L) • Push Button Chuck • External and internal cooling • Double Sealing System • Max. Torque : 80 Ncm • Max. Speed : 2,000 min<sup>-1</sup>

#### **Double Sealing System**

NSK's original double sealing system reliably prevents blood and bodily fluids from entering the instrument head. This guarantees longevity of the instruments.



#### Easy to disassemble and clean

The DSG20 contra-angle can be disassembled with a simple twist for easy internal cleaning. NSK's unique locking mechanism prevents accidental disassembly during operation.



## Ti-Max Z-SG45L

The surgical handpiece Ti-Max Z-SG45 with its unique 45° head angle and straight body, allows easy access to previously hard to reach or inaccessible areas. When working on anterior teeth the handpiece angulation makes it easy to use adjacent teeth as finger rests. The newly developed 'DURAGRIP' offers safe and secure handling of the handpiece during surgical procedures as a result of a special surface treatment. Ti-Max Z-SG45 offers a new approach to surgical treatment.

#### **Triple Water Jets**

NSK's triple water jets efficiently cool the entire bur and because it is a solid water jet instead of water and air spray there is no risk of emphysema and safe surgical procedures can be guaranteed.

#### Superior accessibility

When treating molars Ti-Max Z-SG45 doesn't interfere with anterior teeth giving better visibility of and access to the treatment area.

#### **Retention of stable rests**

Holding the handpiece in a pen grip when operating in the anterior region makes it very convenient to use adjacent teeth as finger rests and using burs of up to 25 mm makes this instrument ideal for splitting roots.









Non-Optic MODEL Z-SG45 ORDER CODE C1108 1:3 Increasing • Titanium Body with Scratch Resistant DURAGRIP • Cellular Glass Optics (Z-SG45L) • Ceramic Bearings Clean Head System 
 Push Button Chuck 
 External cooling

• For FG burs (ø1.6 / 20-25 mm) • Anti Head System • DLC Coating • Max. Speed : 120,000 min<sup>-1</sup>

## Implant & Surgical Handpieces

#### Ti-Max X-SG20L



20:1 Reduction • Titanium Body with Scratch Resistant DURACOAT
 • Cellular Glass Optics • Push Button Chuck
 • Double Sealing System • External and internal cooling
 • Max. Torque : 80 Ncm • Max. Speed : 2,000 min<sup>-1</sup>

#### Ti-Max X-SG93L



Optic MODEL X-SG93L ORDER CODE C1004 Non-Optic MODEL X-SG93 ORDER CODE C1007

1:3 Increasing • Titanium Body with Scratch Resistant DURACOAT • Cellular Glass Optics (X-SG93L) • Clean Head System • Push Button Chuck • External cooling • Max. Speed : 120,000 min<sup>-1</sup> • For FG burs (Ø1.6)

### Ti-Max X-SG25L



Optic MODEL X-SG25L ORDER CODE C1011 1:1 Direct Drive • Titanium Body with Scratch Resistant DURACOAT • Cellular Glass Optics • Clean Head System • Push Button Chuck • External cooling • Max. Speed : 40,000 min<sup>-1</sup> • For CA burs (ø2.35)

## Implant Handpieces





• External and internal cooling • Double Sealing System
 • Max. Torque : 80 Ncm • Max. Speed : 2,000 min<sup>-1</sup>

Ti-Max X-SG65L Straight Handpiece

# ğ TI-MAX X-5665L

Optic MODEL X-SG65L ORDER CODE H1009 Non-Optic MODEL X-SG65 ORDER CODE H1038

1:1 Direct Drive • Titanium Body with Scratch Resistant DURACOAT • Cellular Glass Optics (X-SG65L) • Clean Head System • For HP burs (ø2.35) • External cooling • Max. Speed : 40,000 min<sup>-1</sup>

## SGMS-ER20i with Depth Indicator



#### Non-Optic MODEL SGMS-ER20i ORDER CODE Y110147

20:1 Reduction • External and internal cooling • with two Depth Indicators, Wrench for handpiece attachment, Ruler • Max. Speed : 2,000 min<sup>-1</sup>



## Micro Surgery Handpieces Non-Optic

1

#### Straight Handpieces



MODEL SGS-ES ORDER CODE H264 1:1 Direct Drive • For surgical burs (ø2.35) • Twist chuck • Max. Speed : 40,000 min<sup>-1</sup>

MODEL SGS-E2S ORDER CODE H266 1:2 Increasing • For surgical burs (ø2.35) • Twist chuck • Max. Speed : 80,000 min<sup>-1</sup>



20° Angle Handpieces SGA-ES ABD90038 MODEL SGA-ES 1 1:1 Direct Drive • For surgical burs (ø2.35) • Twist chuck G [12] E SGA-E25 MERINA

SGS.ES ANT NOR

(1:2) E SGS-E25 APProvide

 $\mathsf{ORDER}\,\mathsf{CODE}\,H263$ 

• Max. Speed : 40,000 min<sup>-1</sup>

MODEL SGA-E2S ORDER CODE H265

**1:2 Increasing** • For surgical burs (ø2.35) • Twist chuck • Max. Speed : 80,000 min<sup>-1</sup>

## Micro Saw Handpieces Non-Optic



\* Do not exceed the Maximum Strokes Allowance. \* Blades are sold separately.

SURGICAL

	SGO2-E BI	ades for Oscill	ating
00072 0 blades		30	MODEL SGO-1 ORDER CODE H174034 • Blade thickness 0.3 mm • Single blade
00073 0 blades		45	MODEL SGO-2 ORDER CODE H174044 • Blade thickness 0.3 mm • Single blade
00074 0 blades		30	MODEL SGO-3 ORDER CODE H174031 • Blade thickness 0.3 mm • Single blade
		45	MODEL SGO-4 ORDER CODE H174041 • Blade thickness 0.3 mm • Single blade
00075 0 blades		30	MODEL SGO-5 ORDER CODE H174032 • Blade thickness 0.35 mm • Single blade
00076 0 blades		45	MODEL SGO-6 ORDER CODE H174042 • Blade thickness 0.35 mm • Single blade

SGR2-E Blades for Reciprocating		
	MODEL SGR-1 ORDER CODE Y900072 • Blade thickness 0.35 mm • Pack of 10 blades	
20	MODEL SGR-2 ORDER CODE Y900073 • Blade thickness 0.35 mm • Pack of 10 blades	
30	MODEL SGR-3 ORDER CODE Y900074 • Blade thickness 0.35 mm • Pack of 10 blades	





## VarioSurg3 POWERFUL ULTRASONIC SURGICAL SYSTEM WITH LED ILLUMINATION

· · ··· ···

## Evolved potential

#### Embodying the pursuit of perfection

Ultrasonic bone surgery systems are essential in modern surgical and implant treatment. The powerful VarioSurg3 handpiece features a slim and lightweight body that ensures minimal hand fatigue and outstanding visibility. A variety of tips makes procedures easier and stress-free to help provide more precise and efficient treatment.

#### **Features**

- Major Power Boost
- 3 Modes (SURG, ENDO, PERIO)
- Selectable Burst Mode
- 9 Programs (SURG x 5, ENDO x 2, PERIO x 2)
- Adjustable LED Light intensity
- Automatic Cleaning Mode
- Feedback Function
- Auto Tuning Function
- Dynamic Link Feature



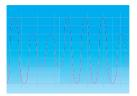
## Stabilizing the power balance for more efficient procedures

Varia⁄surg 150% High Power! Varia⁄surg 3

The VarioSurg3 offers a 50% increase in power in SURG mode compared to previous models, for more effective procedures and shorter treatment times.

(Select tips according to clinical and power requirements) \*For more than 100% power, you must use the relevant tips.

#### Advanced BURST mode



Switching from SURG mode to BURST mode during procedures creates a hammer drill effect capable of cutting through the hardest of tissues. Select from one of three BURST mode levels according to the procedure or density or hardness of the bone.

#### Illumination intensity adjustable LED light

NER LATIOSURY 3 LED



VariaSura 3

LED handpiece illumination can be adjusted at the push of a button, with a choice of three intensity levels to suit the procedure.

YouTube #3

#### **Feedback function**

This function constantly checks the performance parameters of the ultrasonic unit during operation. It simultaneously controls power output to optimize the level of power depending on the procedure.

## Memory functions for treatment procedures and program setting

Specific treatment parameters can be stored using the unit's memory function, and are easily accessed using the program button.

## Trinity

#### Outstanding ultrasonic performance

Wattage is not the only factor determining cutting efficiency and performance in ultrasonic surgery. What is important is the power factor between three elements: control unit frequency, handpiece vibration characteristics and tip design for handling high power and cutting efficiency. The VarioSurg3 effortlessly balances these three elements for the ultimate in ultrasonic performance.



## Surgic Pro×VarioSurg3

#### **The Link Function**

You can operate both the implant motor Surgic Pro and VarioSurg3 ultrasonic bone surgery system with a single foot control by linking the two units with the link cable. By simply placing the two units on the Link Stand, adequate space and complete surgical treatment centre can be secured. The two systems can also be installed together compactly with a Link Stand that takes up minimal space.



Press the 'SELECT' button to switch between VarioSurg3 and Surgic Pro mode.

SELECT

CLEANING



#### Optic

VarioSurg3 Complete Set MODEL VarioSurg3 (230V) ORDER CODE Y1002726 Contents

- Control unit LED Handpiece with 2 m cord FC-78 Foot Control Sterilisation Cassette
- Handpiece Stand Irrigation tube (5 pcs.) and other accessories Tip holder Tips (H-SG1, SG3, SG5, SG6D, SG7D, SG11 : 1 pc. each)

#### Optic

VarioSurg3 Complete Set MODEL VarioSurg3 (230V) Non FT ORDER CODE Y1002248 without Foot Control

Contents

- Control unit 
   LED Handpiece with 2 m cord
   Sterilization Cassette
   Handpiece Stand
- Irrigation tube (5 pcs.) and other accessories
  Tip holder Tips (H-SG1, SG3, SG5, SG6D, SG7D, SG11 : 1 pc. each)

#### Specifications

Control Unit : 28-32 kHz Frequency Power Supply: AC 230 V 50/60 Hz

• Irrigation Flow Rate : 10-75 mL/min • Programs : SURG x 5, ENDO x 2, PERIO x 2 • Dimensions : W 265 x D 220 x H 100 mm

#### SG Link Set (Optional)

MODEL VarioSurg3 Link set (E) ORDER CODE Y1002729

Contents • SGLink Stand • SGLink Cable

Specifications

SG Link Stand • Dimensions : W 210 x D 300 x H 180 mm • Weight : 1.85 kg SG Link Cable • Length : 355 mm



MODEL Carrying Case (VarioSurg3) ORDER CODE Y1002768

• Dimensions : W 534 x D 427 x H 207 mm



NSK	SURGICAL
1	

VarioSurg	Ultrasonic Surgery Tips (TiN	coating)	Scraper
			ower Setting <mark>S</mark> 10%-80%
		MODEL SG3	ORDER CODE Z305104
			<ul> <li>Triple sided edge spatula tip</li> </ul>
			S 10%-80%
Y	M 964	MODEL SG4	ORDER CODE Z305105
	•		• Edge spatula tip
			S 10%-80%
1	14 SQ5	MODEL SG5	ORDER CODE Z305106
-			<ul> <li>Rounded edge spatula tip</li> </ul>

VarioSurg u	ltrasonic Surgery Tips (TiN c	oating)	Extraction
() 			S 10%-80%
Y		MODEL SG17	ORDER CODE Z305132
			• 0.7 mm thick
(m) au 96169			<b>S</b> 10%-50%
l I 💼		MODEL SG18R	ORDER CODE Z305133
	/ /	• Right :	angled tip* • 0.7 mm thick
			S 10%-50%
		MODEL SG18L	ORDER CODE Z305134
1 🕑	/	• Left	angled tip* • 0.7 mm thick
	* The direction	of the tip's angle is defined	d by the tip's anterior view.

VarioSurg Ultrasonic Surgery Tips	Socket Lift (Crestal Aproach)
e2.4 mm	MODEL SCL1 ORDER CODE Z305170
	Internal irrigation IIIIIIIIIIIIIIIIIIIIIIIIIIIIIIIIIIII
Ling 1 mm	Internal irrigation • Diamond coated     S 10%-50% MODEL SCL2D ORDER CODE Z305182     Internal irrigation • Diamond coated
as mm	
SAmm	MODEL SCL3D ORDER CODE Z305173 • Internal irrigation • Diamond coated
Lista mm	MODEL SCL4D ORDER CODE Z305184 • Internal irrigation • Diamond coated
	MODEL SCL5 ORDER CODE Z305174 • Internal irrigation
	MODEL SCL5D ORDER CODE Z305175 • Internal irrigation • Diamond coated

0		Power Settin	g S 10%-150
	AM HIGH	· otro: oottin	g <u>0</u> 1076-150
	150%	MODELH-SG1	ORDERCODE Z30515
	• Dots mark 3, 6 and 9 n	nm from top of tip	• Five teeth • 0.6 mm thic
	GIR SGIA		S 10%-80
		MODEL SG1A	ORDER CODE Z30513
	<ul> <li>Dots mark 3, 6, 9, 12 and 15 n</li> </ul>	nm from top of tip	• Five teeth • 0.6 mm thic
			<b>S</b> 10%-80
	- 0.8 - 502R		ORDER CODE Z30510
	• R	ight curved tip* •	Three teeth • 0.6 mm thic
			<b>S</b> 10%-80
	8. SO2	MODELSG2L	
/	<i>"</i>		ORDER CODE Z30510
			Three teeth • 0.6 mm thic
	5.8 H-908		S 10%-150
			ORDER CODE Z30515
	• Dots mark 3, 6 and 9 mr	n from top of tip •	Three teeth • 0.6 mm thic
	- SA SGA		S 10%-80
		MODELSG8A	ORDER CODE Z30513
l	• Dots mark 3, 6, 9, 12 and 15 mr	n from top of tip	Three teeth • 0.6 mm thic
			<mark>S</mark> 10%-150
Ţ	arr +100 E		Rorder Code Z30515
	• R	ight curved tip* •	Three teeth • 0.6 mm thic
			<b>S</b> 10%-150
	·····································	MODELH-SG8	
	4 M M		Three teeth • 0.6 mm thic
••••••			
P	GAR SOLAR		ORDERCODE Z30512
			• Five teeth • 0.6 mm thic
			· · · · · · · · · · · · · · · · · · ·
P	LM BOIAL		S 10%-80
			ORDER CODE Z30512
	••••••	Left curved tip*	• Five teeth • 0.6 mm thic
•	E# 9619		<b>S</b> 10%-80
Y	*	MODELSG19	ORDER CODE Z30513
	• Dot mark 3	mm from top of ti	p • Five teeth; 0.8 mm thic
0	SG30-		<b>S</b> 10%-80
Y		MODELSG30	ORDER CODE Z30513
			Sharp edge • 0.5 mm thic
			S 10%-80
	- xx - 9668	MODELSG58	ORDER CODE Z30514
1 3	<ul> <li>Dots mark 3, 6 and 9 mr</li> </ul>		Three teeth • 0.6 mm thic
	·····		S 10%-80
-	Jan 3868	MODELSG68	ORDERCODE Z30514
<b>11</b>	Doto movily 2 and 4 area		ORDER CODE <b>230514</b> Three teeth • 0.6 mm thic
			• • • • • • • • • • • • • • • • • • • •
	<ul> <li>i ne airection of the t</li> </ul>	ip s curve is defin	ed by the tip's anterior vie





-		Pov	ver Setting <mark>S</mark> 10%-80%	
T	SK 5000	MODEL SG6D	ORDER CODE Z305107	
			<mark>S</mark> 10%-50%	
P	501D	MODEL SG7D	ORDER CODE Z305108	
				Var

VarioSurg Ultrasonic Surgery Tips Sinus Membrane Detachment

S.M. -SG10

Î

VarioSurg Ultrasonic Surgery Tips (Diamond coating)

Sinus Lift

S 10%-50%

S 10%-50%

S 10%-50%

• Diameter ; 2.0 mm

• Diameter ; 2.6 mm

MODEL SG16A ORDER CODE Z305128

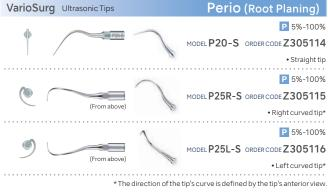
MODEL SG16B ORDERCODE Z305129

MODEL SG9 ORDERCODE Z305110

Flat circular convex elevator 
 Angled at 90

MODELSG10 ORDERCODE Z305111

• Flat circular convex elevator • Angled at 135°



VarioSurg	Ultrasonic Tips	Perio-Con	trol Maint	enance (V-Tip)
V-TIP SYSTEM	Œ	• Plastic Tip is no	MODEL V10-S	P 5%-100% ORDER CODE Z305117 es E-Tip replacement wrench
!	$\frown$		MODEL V-P10 • Pack of 3	ORDER CODE <b>Y900184</b> • V10-S holder is not includec
~		(From above) • Right curved		CORDER CODE Y1002165 V10-S holder is not included
~	$\checkmark$	(From above) • Left curved		• V10-S holder is not included
!			2 can not be used fo	ORDER CODE <b>Y1002167</b> V10-S holder is not included V VarioSurg. (Previous model
<u>~</u> !		Left curved	d type* • Pack of 3 MODEL <b>V-P12</b> • Pack of 3 2 can not be used for	V10-S holder is not includ ORDER CODE <b>Y10021</b> ( V10-S holder is not includ

VarioSurg Ultrasonic Surgery	Tips (Diamon	nd coating)	Endodontics
			E 5%-50%
MM 63000		MODEL E30RD-S	ORDERCODE Z305118
•	18	• For p	osterior teeth (right angled)
			E 5%-50%
an Ende		MODEL E30LD-S	ORDER CODE Z305119
<i>, , , , , , , , , , , , , , , , , , , </i>	12	• For	posterior teeth (left angled)
•	0		E 5%-50%
anterios		MODEL E31D-S	ORDER CODE Z305120
	No.	• For anter	ior and posterior teeth (70°)
			E 5%-50%
	and the second s	MODEL E32D-S	ORDER CODE Z305121
	19		$\bullet$ For anterior teeth (90 $^\circ)$

1	(as con-	MODEL SG11	S 10%-50% ORDER CODE Z305112 • Cone compressor
VarioSurg U	Iltrasonic Surgery Tips (Diamon	d coating) Implan	t Preparation
•			<b>S</b> 10%-50%
Ť	- 100 00100	MODEL SG15A	ORDER CODE Z305124
	· · · · · · · · · · · · · · · · · · ·	• Diam	eter of the tip end ; 0.7 mm
0	AN 90%12		S 10%-50%
	And Control	MODEL SG15B	ORDERCODE Z305125
	•	• Diam	eter of the tip end ; 1.3 mm
(A)	5, 628 60150		S 10%-50%
Ĩ		MODEL SG15C	ORDERCODE Z305126
		• Diam	eter of the tip end ; 0.9 mm
(I)	5, BM) 6G150		S 10%-50%
1		MODEL SG15D	ORDERCODE Z305127
U	/	• Diam	eter of the tip end ; 1.3 mm

6.M - SQ168

NSK SURGICAL

## iSD900

## Faster and Safer

## Faster and safer implant treatments

NSK's iSD900 cordless screwdriver helps to safely place and remove cover screws, healing caps and abutments during dental implant procedures, making treatment up to 50% faster.

HER SOOD

000

2

3





#### Advantages

- Universal to major implant systems
- Reliable and durable contra-angle handpiece with excellent accessibility
- Audible beeping noise to indicate reverse rotation
- Standard battery (AAA Ni-MH) is easily replaced on site
- LCD control panel offering outstanding visibility and operability

#### **Faster treatment**

NSK's iSD900 cordless screwdriver safely inserts and removes cover screws, healing caps and abutments during implant procedures, making treatment up to 50% faster.



#### Accommodating diverse operative fields

It can be difficult to maintain good visibility of the operating field when retracting the buccal mucosa when using a conventional ratchet wrench with both hands. The iSD900 allows single-handed operations to ensure better visibility across the whole operating field.



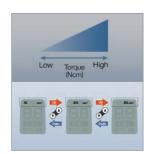
#### Torque calibration system to guarantee safety

The unique torque calibration system (TCS) of the iSD900 ensures accurate torque values at all times.



#### **Torque range** accommodating diverse procedures and three rotation speeds

NSK's iSD900 has a torque range of 10 Ncm to 40 Ncm to ensure precise torque adjustments and settings in 1 Ncm or 5 Ncm increments according to procedures. The iSD900 offers 15 min<sup>-1</sup>, 20 min<sup>-1</sup>, and 25 min<sup>-1</sup> speeds according to procedure requirements.





#### Specifications

Contents

- Torque : 10-40 Ncm in 1 or 5 Ncm increments
- Speed : 15, 20, 25 min
- Weight : 148 g (iSD900 Motor + iSD-HP)
- Charging Time : Around 90 min\*
   Continuous Operation Time : Max 72 min\*

\* These may change according to the usage environment.



Torque Calibrator



## Osseo 100

## Removes Doubt

#### **Osseointegration Monitoring Device**

Osseo 100 measure implant stability and osseointegration to enhance decisions about when to load the implant. Especially important when using protocols with shorter treatment time and treating higher risk patients.



Reduce

treatment time

#### Manage higher risk patients

Compromised bone smokers, bruxism, diabetes, cancer, osteoporosis, grafts membranes etc.

Puts higher demand on more accurate diagnostic techniques to avoid failures.

The uncomplicated operation that measures ISQ allows the implant loading period to be planned in advance. The reconstruction of crowns and bridges can be predicted to decrease the risk for failures. Measurements can be made without unnecessary impact since the equipment does not come into physical contact with the implant or abutment.



## 3-step procedure

- 1. The MulTipeg™ is attached to the implant. It screws effortlessly into the implant's internal threads. (approximately 6-8 Ncm of torque).
- 2. Just aim for the magnet on top of the MulTipeg™. Non-invasive, objective, accurate and repeatable. The peg is excited by magnetic pulses and vibrates due to the stiffness in the contact area between the bone and the implant surface.
- 3. An ISQ value is generated and shown on the display. This reflects the level of stability on the universal ISQ scale from 1 to 99. The higher the ISQ value, the more stable the implant.



## About ISQ

Decreasing micro mobility with increasing ISQ values

The below is not a clinical recommendation from NSK.



- 1. Sennerby L Prof., Implantologie 2013; 21(1): 21-23 2. Kokovic V, Jung R, Feloutzis A, Todovoric V, Jurisic M, Hämmerle C. Clinical Oral Implants Research, 00, 2013, 1-6
- 3. M Bornstein, C Hart, S Halbritter, D Morton, D Buser, Prof. Dr. med. dent. Clin Implant Dent Relat Res 2009 4. Serge Baltayan, Joan Pi-Anfruns, Tara Aghaloo, Peter Moy. J Oral Maxillofac Surg 74:1145-1152, 2016
- 5. P O Östman, Private practitioner, Falun- and Biomaterial Group, Sahlgrenska Academy Gothenburg. Clinical Implant Dentistry and Related Research, Volume 7, Supplement 1, 2015 6. Daniel Rodrigo, Luis Aracil, Conchita Martin, Mariano Sanz. Clin. Oral Impl. Res. 21, 2010; 255-261
- 7. Pagliani L, Sennerby L, Petersson A, Verrocchi D, Volpe S & Andersson P. Journal of Oral Rehabilitation 2012 8. P Trisi Phd, T Carlesi DDS, M Colagiovanni DDS, G Perfetti MD, DDS. Journal of Osteology and Biomaterials, Volume 1, Number 3, 2010
- 9. S Hicklin, E Schneebeli, V Chappuis, S Francesco, M Janner, D Buser, U Brägger. Clin. Oral Impl. Res. 00, 2015; 1-9 10. L. Milillo, C. Fiandaca, F. Giannoulis, L. Ottria, A. Lucchese, F. Silvestre, M. Petruzzi. Oral & Implantology anno IX n. 3/2016

#### **REUSABLE** MulTipeg<sup>™</sup>

- For all major implant systems \*
- Optimal platform fit • ISQ Standard Calibrated
- Tissue friendly, durable titanium Autoclavable appx. 20 times

\*There are different MulTipegs™ available made to fit different implant system and types. Please scan the QR code to access the updated MulTipeg™ List.



Please scan the QR code to access the updated MulTipeg™ List.

#### MODEL Osseo 100 REF Y1004175

#### Contents

 Osseo 100 Instrument • MulTipeg Driver • Mains adapter and plugs MulTipeg<sup>™</sup> is not included, sold separately.

Specifications

<ul> <li>Power input : 5VDC, 1 VA</li> <li>Charger input : 100-240 VAC, 5VA</li> <li>Instrument weight : 100 g</li> </ul>	<ul> <li>Battery full charge time : appx. 3 hours.*</li> <li>Battery continuous drive time : appx. 1 hour.*</li> </ul>			
*Varies depending on usage situations.				

CEO

#### **Accessories & Spare Parts**

MODEL	MulTipeg Driver	Sterile cover	Mains adapter	EU plug	UK plug	AU plug	US plug
REF	55003	55105	55093	55094	55095	55096	55097



## iCare

## Automatically lubricates

iCare sets a new standard for handpiece maintenance systems. In one stylish and compact body, it offers you both ease of use and multiple functions to achieve complete lubrication. The proper solution volume is preset based on handpiece type, and maintenance can be initiated at the touch of a button. The chuck lubrication system removes dirt and cutting powder from the chuck to increase durability. The Air Purge Select Mode lets you alter purge time depending on the situation for truly comprehensive maintenance. Thanks to its stylish and compact body, iCare is also space efficient and totally in harmony with your working environment.

#### Advantages

- Preset solution volume based on handpiece type
- (high-speed handpieces, low-speed handpieces)
- Thorough lubrication with simple operation
- Chuck lubrication function ensures that the chuck is thoroughly lubricated
- Purging select mode ensures complete removal of excess oil
- Integrated large oil tank (1.2 L) reduces burden of refill

#### High speed handpieces

iCare meticulously lubricates the components of high speed handpieces.

#### Ergonomic and easily readable large panel

iCor

Simple One-Touch Operation to Start Lubrication.

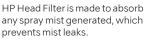


#### **Purging select mode**

After lubrication, you can select from appropriate modes offering different purge lengths.



#### HP head filter prevents mist leaks (Optional)





#### Safe operation with a range of alarm functions

The alarm LED ensures safe and secure maintenance by alerting you to various situations, including inadequate solution, air pressure and an unlocked front door.

#### iCare Complete Sets

Dual Standard Connectors + Dual Rotation Connectors

MODEL iCare C2 Type ORDER CODE Y1002787

Contents • iCare unit • Power cord Chuck Lubricating Nozzle

• Maintenance oil for iCare (1 L)

 Mist filter set • Oil absorber sheet • Air tube

#### Specifications

• Power Supply : AC 100-240 V 50/60 Hz • Air Pressure : 0.5-0.6 MPa (5.0-6.0 kgf/cm<sup>2</sup>) Weight : 6.5 kg (C2 type / C3 type)
 Dimension : W 280 x D 240 x H 350 mm • Solution Tank Capacity : 1.2 L

#### **Chuck lubrication** function

The chuck lubrication function completely removes dirt and cutting powder from the chuck.



#### Easy to clean

iCare's front door can be completely removed to allow fast, easy cleaning of the system.



#### Single Standard Connector + Triple Rotation Connectors

MODEL iCare C3 Type ORDER CODE Y1002788



• Connects only to Midwest 4-hole type

- Air piping is necessary (5.0-6.0 kgf/cm<sup>2</sup>)
- Do not use iCare to lubricate air scalers and Phatelus air motors. The iCare lubricating system is not designed to lubricate those particular products. Maintain air scalers\* and Phatelus air motors as described in the operation manual for each product.
- If blood infiltrates inside a handpiece, iCare may not totally lubricate the internal handpiece components, and internal blood coagulation may cause product failure. In this case, NSK recommends to immediately lubricate those handpieces with PANA SPRAY Plus.
   \*except Ti-Max S970

#### **iCare Adaptors**

MODEL PTL Adaptor	order code <b>Z257010</b>	• For NSK High Speed Handpieces for PTL-CL-LED Coupling
MODEL B2/M4 Adaptor	order code <b>T904</b>	For Borden 2 hole High Speed Handpieces
MODEL KV Adaptor	ORDER CODE <b>Z257020</b>	• For KaVo® High Speed Handpieces for MULTIflex® LUX Coupling
MODEL SR Adaptor	ORDER CODE Z257023	• For Sirona® High Speed Handpieces for Quick Coupling
MODEL WH Adaptor	ORDER CODE Z257021	$\bullet$ For W&H $^{\oplus}$ High Speed Handpieces for Roto Quick Coupling
MODEL BA Adaptor	ORDER CODE <b>Z280022</b>	• For Bien-Air® High Speed Handpieces for Unifix® Coupling
MODEL F-Type Adaptor	ORDER CODE Z280042	• For ENDO-MATE TC2, DT, AT Heads

Check with the dealer for the adaptors to mount other manufactures' handpieces.

## **PANA SPRAY Plus**

PANA SPRAY Plus is a specially formulated, highly effective general handpiece and air motor lubricant. Frequent application of PANA SPRAY Plus will assure handpiece and air motor performance and durability. Apply PANA SPRAY Plus every time before autoclaving any handpiece or air motor.

#### MODEL Pana Spray Plus

- ORDER CODE Z182100 • For High & Low speed handpieces, and air motors
- 480 mL Alcohol-contained lubricant

MODEL Pana Spray Plus Package ORDER CODE Y900630 • PANA SPRAY Plus pack of 6



## PANA SPRAY Plus Nozzles

ner Transis Zirool.				ORDER CODE <b>P183090</b> attachments and air motors ach to PTL and FM Couplings
ARY TI-HIS ZYOOP.	←		MODEL KV Nozzle	ORDER CODE <b>Z090051</b> For KaVo® MULTIflex® LUX
ADE THIS ZOOOL			MODEL SR Nozzle	ORDER CODE <b>Z090052</b> For Sirona <sup>®</sup> Quick Coupling
MER THRM ZOOM		-	MODEL WH Nozzle	ORDER CODE <b>Z090054</b> • For W&H <sup>®</sup> Roto Quick
ABY THRM 2000L			MODEL BA NOZZIE	ORDER CODE <b>Z090053</b> • For Bien-Air <sup>®</sup> Unifix <sup>®</sup>
ABY THRM 20004		- 6	MODEL MHL Spray Nozzle • For Morita Twir	ORDER CODE <b>Z090056</b> Power Turbine 4H Coupling
		•	MODEL QD Spray Nozzle	ORDER CODE <b>Z096090</b> • For QD Coupling
Tr MMC TEMIN 215.			MODEL E-Type Spray Nozzle	ORDER CODE <b>Z019090</b> • For E-Type* attachments
		ŧ	MODEL F-Type Spray Nozzle • For EN	ORDER CODE <b>Z256090</b> DO-MATE TC2, DT, AT heads
⊙ M4 / ⊙ B2		-	MODEL <b>Tip Nozzle</b>	ORDER CODE <b>Z020010</b> • For M4, B2
			* Е-Тур	e : Conformable to ISO3964.

KaVo<sup>®</sup> and MULTIflex<sup>®</sup> LUX are registered trademarks of Kaltenbach & Voigt GmbH & Co. Sirona<sup>®</sup> is a registered trademark of Sirona Dental Systems GmbH. Sirona' is a registered trademark of Sirona Dental Systems GmbH. W&H® is a registered trademark of W&H Dentalwerk Bürmoos GmbH. Bien-Air® and Unifix® are registered trademarks of Bien-Air Dental S.A. Satelec® is a registered trademark of Acteon SA. EMS® is a registered trademark of Electro Medical Systems SA. MORITA® is a registered trademark of J. MORITA Mfg. Corp.



## **Multi Stands** 135°c

NSK Multi Stand is the convenient way to organize and store NSK high and low speed handpieces and heads.



MODEL Multi Stand Complete ORDER CODE Z036

• For NSK high speed and low speed attachments



MODEL Multi Stand for Phatelus ORDER CODE Z036002 • 3 x Adaptor A • 2 x Adaptor C



## Multi Stand Handpiece Adaptors 135°c <u>111</u>

an a		
J.	MODEL Adaptor WH	ORDER CODE Z036207
		• For W&H® Roto Quick
00		
141	MODEL Adaptor BA	ORDER CODE Z036206
(8)		• For Bien-Air® Unifix®
	MODEL Adaptor F	ORDER CODE Z036209
	<ul> <li>For ENDO-MATE 1</li> </ul>	FC2 / DT / AT, iSD900 heads
		=00/040
	MODEL Adaptor CJ	ORDER CODE Z036210
1.8	<ul> <li>For Midwe</li> </ul>	st 4 hole & Borden 2/3 hole
	* F-Type	e : Conformable to ISO3964.
	= .//-	

••••••	
Щ	MODEL Adaptor A ORDER CODE Z036201 • For High speed handpieces and Phatelus air motors
ĮĮ.	MODEL Adaptor B ORDER CODE Z036202 • For E-Type* Low speed handpieces and Phatelus air motor heads
H.	MODEL Adaptor C ORDER CODE Z036203 • For Phatelus and Mach couplings
4	MODEL Adaptor KV ORDER CODE Z036204 • For KaVo® MULTIflex® LUX
4	MODEL Adaptor SR ORDER CODE Z036205 • For Sirona® Quick Coupling

MAINTENANCE

## Air Gauge

This gauge measures the drive air pressure of each handpice tubing. The figure shown on this gauge should correspond with the required air pressure stated on the operation manual of the handpiece. Use of this gauge ensures longer life-time of your handpieces.

MODEL SG-4H ORDER CODE Z327001 • For Midwest 4 hole & LUX Coupling

MODEL SG-2/3H ORDER CODE Z327002 • For Borden 2/3 hole



## ULTIMATE XL Series BRUSHLESS

## Experience unprecedented smoothness and power

The world's leading laboratory micromotor just got better. The ULTIMATE range has evolved to run even smoother and be more powerful. With 180° vector control system, it assures you to work more efficiently and stress-free. The handpiece shape has been designed extremely carefully with ergonomy and functionality, always being at the forefront of the designer's mind. The result is a handpiece which considerably reduces hand fatigue and makes it easier to work on even the most delicate pieces of work for extended periods of time. Experience the next-generation performance the ULTIMATE XL has to offer.





#### Features

- Ripple-free smooth rotation with 180° vector control system
- Powerful and stable torque across the entire speed range
- Easy-to-hold handpiece design ensures precision
- Ligthweight compact body reduces hand fatigue and improves balance
- Unique dust-proof mechanism prevents
- contamination therefore achieving higher durability
- Minimal vibration, and noise from hermetically
- shielded micromotor unit
- Approximately 30% increased chuck strength enables you to work on a wider variety of materials



Contents Control unit

Foot Control

• Handpiece Stand

Micromotor Handpiece

#### **ULTIMATE XL Systems**

MODEL UMXL-GT (230V) Torque ORDER CODE Y141469

Compact MODEL UMXL-GC (230V) ORDER CODE Y141470

#### Specifications

 Power Supply: AC 230 V 50/60 Hz Weight : 2.8 kg : W 167 x D 247 x H 77 mm • Dimensions



#### Contents Control unit Micromotor Handpiece

• Foot Control Handpiece Stand



## **ULTIMATE XL-D Systems**

Torque MODEL UMXL-DT (230V) ORDER CODE Y141504

Compact MODEL UMXL-DC (230V) ORDER CODE Y141505

Specifications

- Power Supply : AC 230 V 50/60 Hz
- . : 3.3 kg : W 81 x D 270 x H 230 mm • Weight
- Dimensions



Contents

Control unit

Micromotor Handpiece

Handpiece Stand

#### **ULTIMATE XL-K Systems**

Torque MODEL UMXL-KT (230V) ORDER CODE Y141495

Compact MODEL UMXL-KC (230V) ORDER CODE Y141496

#### Specifications

• Power Supply : AC 230 V 50/60 Hz • Weight : 3.2 kg • Dimensions : W 90 x D 270 x H 230 mm



#### Control unit Micromotor Handpiece

Handpiece Stand

#### **ULTIMATE XL-F Systems**

Torque MODEL UMXL-FT (230V) ORDER CODE Y141513

Compact MODEL UMXL-FC (230V)  $\mathsf{ORDER}\,\mathsf{CODE}\,Y141514$ 

Specifications

- Power Supply : AC 230 V 50/60 Hz
- Weight : 3.8 kg • Dimensions : W 230 x D 292 x H 113 mm



Speed

Speed

• Max. Torque : 6.0 Ncm



#### Compact Micromotor & Cord



#### MODEL UMXL-C 2M ORDER CODE Y141445

• Dimensions : L 144 x ø27 mm • Weight : 181 g (Cord not included) • Cord Length : 2 m



: 1,000-50,000 min<sup>-1</sup> Speed • Max. Torque : 6.0 Ncm



MODEL UMXL-EM 2M ORDER CODE E342002

• Dimensions : L 118 x ø27 mm Weight: 129 g (Cord not included) • Cord Length : 2 m



## VOLVERE i7 Coreless Micromotor

The VOLVERE i7 is another advance in NSK's quest to provide dental technicians access to its globally renowned dental laboratory engines. The stylish VOLVERE i7 delivers a compact, advanced design, all essential features and excellent value for money.

#### Features

- Light and compact to fit into the smallest space
- Microcomputer Control
- Auto Cruise Function

#### Specifications



#### Powerful Torque and High Efficiency Micromotor

- Comfort grip
- Built-in Special dust proof mechanism
- High Precision
- Lightweight and compact
- Low vibration and noise

#### Specifications (Standard Type)

- 6				
	<ul> <li>Speed</li> </ul>	: 1,000-35,000 min-1	• Weight	: 192 g (without cord)
	<ul> <li>Max Torque</li> </ul>	: 4.1 Ncm	Cord Length	: 1.2 m
	Dimensions	: L 145 x ø24.5 mm		





#### **VOLVERE i7 Complete Sets**

#### Standard

Contents

MODEL VOLVERE i7 RM (230V) ORDER CODE Y1002890

E-Type Without Handpiece MODELVOLVERE i7 E (230V)

ORDER CODE Y1003523

Control unit • Micromotor Handpiece • Foot control (FC-76) • Handpiece Stand

## PRESTO AQUA LUX & AQUA II

Lube Free Air Turbine Handpiece With Water Coolant Spray

#### LED

#### Optic PRESTO AQUA LUX Complete Set

#### MODEL PRESTO AQUALUX ORDER CODE Y1001151

Contents

- PRESTO AQUA LUX Control unit PRESTO AQUA LUX handpiece
- PR-AQL Hose Foot control (AFC-40) Secondary hose for PRESTO Handpiece stand PRESTO AQUA LUX Cord (230 V) AC Adaptor

#### Non-Optic PRESTO AQUA I Complete Set

MODEL PRESTO AQUAI ORDER CODE Y150023

Contents

- PRESTO AQUA II unit PRESTO AQUA handpiece
- QD-J B3 coupling Hose for PRESTO AQUA II Foot control (AFC-40) Secondary hose for PRESTO

#### Specifications

• 320,000 min<sup>-1</sup> • Coolant water spray • Bottle / tap water switching function • Unique dust-proof mechanism • Lubrication free



## PRESTOI

#### Lube Free Air Turbine Handpiece

#### Non-Optic PRESTOI Complete Set

MODEL PrestoI ORDER CODEY150022

Contents

• PRESTO II unit • PRESTO handpiece • Handpiece stand • Hose for PRESTO • Foot control (AFC-40) • Secondary hose for PRESTO

Specifications

• 320,000 min<sup>-1</sup> • Lubrication free • Unique dust-proof mechanism



**Turbine Adaptor TA50** 

For ULTIMATE XL-D, XL-K and XL-F

TA50 air turbine adaptor allows you to quickly switch power source between air turbine handpiece and electric micromotor. Both handpieces are equally controllable with a single foot control or knee control.

Air turbine





MODEL TA50 ORDER CODE U375

 Turbine adaptor • W 75 x D 100 x H 30 mm



PRESTOI



DENTAL LABORATORY

Coupling	IS							
MODEL	PRODUCTS	ORDER CODE		MODEL	PRODUCTS	ORDER CODE	MODEL	PRODUCTS
Non-Retraction Valve	-	P401054		TA Bulb Pack of 3		Y900132	O-ring Set For KCL/LED	00000
LED Assy	9	P1001066		PTL Bulb Pack of 3	111	Y900529	SCL O-ring	0
Ti-Max Z	Series	·	-					
TiZ-MU03 Cartridge for Miniature head	*	Y1002075		LED Assy	9	P1001066	TiZ-MU05 Head cap wrench for miniature head	
TiZ-SU03 Cartridge for Standard head	*	Y1002076		TiZ-MU04 Head cap for Miniature head	Ó	P1051050	TiZ-SU05 Head cap wrench for standard head	<b>O</b>

TiZ-SU04

Head cap for Standard head

## S-Max M Series

PTL O-ring Set

Pack of 5

SX3-MU03 Cartridge for Miniature head		P1280002
SX3-SU03 Cartridge for Standard head		P1281002
PTL O-ring Set Pack of 5	000000	Y900580

000000

Y900580

LED Assy	9	P1001066
TA Bulb Pack of 3	and the second s	Y900132
SX-MU04 Head cap for Miniature head		P1001500

0

P1052050

		Pages 4-5
SX-SU04 (YOS) Head cap for Standard head		P1027500
SX-SU05 Head cap wrench for Miniature head & Standard head	00	20000535

### Ti-Max X450 Series

TiX45-SU03 Cartridge for Standard head	-	Y1001906
TiX45-SU04 Head cap for Standard head		P1078500

LED Assy	9	P1001066
CQ45 Head cap wrench for Standard head		P624765

## PTL-O-ring Set Pack of 5

## S-Max pico Series

SX-PU03 Cartridge for S-Max pico	<b>₽</b>	P1140200	LED Assy
PTL O-ring Set Pack of 5	000000	Y900580	SX-PU04 Head cap for S-Max pico

00	LED Assy	9	P1001066
30	SX-PU04 Head cap for S-Max pico	0	P1140500

SX-PU05 Head cap wrench for S-Max pico		20002803
--	--	----------

## DynaLED

· · ·			
SX-MU03 Cartridge for Miniature head	÷	P1001250	
SX-SU03 Cartridge for Standard head	-	P1002250	
SX-MU04 Head cap for M500LG B2		P1001500	

SX-SU04 Head cap for M600LG B2	P1002500
SX-MU04 (YOS) Head cap for M500LG M4	P1026500
SX-SU04 (YOS) Head cap for M600LG M4	P1027500

	ruges o /
SX-MU04 (DQD) Head cap for M500LG QD	P1109500
SX-SU04 (DQD) Head cap for M600LG QD	P1108500

## **FX Plus Series**

SX3-MU03 Cartridge for Miniature head		P1280002	SX-MU04 Head cap for Miniature head
SX3-SU03 Cartridge for Standard head	8	P1281002	SX-SU04 (YO Head cap for Standard head

2	SX-MU04 Head cap for Miniature head	P1001500	Hea
2	SX-SU04 (YOS) Head cap for Standard head	P1027500	

SX-SU05 Head cap wrench for Miniature head & 20000535			Pages 10-11
Standard head	Head cap wrench for Miniature head &	00	20000535

## Page 6

Page 1 ORDER CODE Y900211

D0312055100

Pages 2-3

Z265006

Z265007

	3 -
000000	Y900580

Pages 8-9



## PanaAir FX Series

MODEL	PRODUCTS	ORDER CODE
PAX2-SU03 Cartridge for PAF-SU	-	P1190
PAX2-TU03 Cartridge for PAF-TU	¢	P1216
PAX2R-S03 Cartridge for PAF-S	Ģ	T1040
PAX2R-T03 Cartridge for PAF-T	Ŷ	T1066

MODEL	PRODUCTS	ORDER CODE
PAX2-SU04 Head cap for PAF-SU		P1190050
PAX2-TU04 Head cap for PAF-TU	0	P1216050
PAX2R-S04 Head cap for PAF-S		T1040050

 MODEL
 PRODUCTS
 ORDER CODE

 PAX2R-T04
 Image: Code of the second secon

-

T100702

**Bur Wrench** 

## Ti-Max X Series

<b>TiX-MU03</b> Cartridge for Miniature Head	•	Y900200
TiX-SU03 Cartridge for Standard Head	*	Y1001022
TiX-TU03 Cartridge for Torque Head	*	Y1001023
PTL O-ring Set Pack of 5	00000	Y900580

LED Assy	9	P1001066
TA Bulb Pack of 3	- Car	Y900132
TiX-MU04 Head cap for Miniature Head		P067050
TiX-SU04 Head cap for Standard Head		P068050

TiX-TU04 Head cap for Torque Head		P069050
Head Cap Wrench for X500		Z265005
Head Cap Wrench for X600		Z265004
Head Cap Wrench for X700	-	Z265003

## Ti-Max AL, AKL, ASL, AWL, ABL, A Series

<b>Ti-MU03</b> Cartridge for Miniature Head		P057
Ti-SU03 Cartridge for Standard Head		P058
Ti-TU03 Cartridge for Torque Head		P059
PTL O-ring Set Pack of 5	00000	Y900580

TA Bulb Pack of 3	141	Y900132
<b>Ti-MU04</b> Head cap for Miniature Head		P057050
<b>Ti-SU04</b> Head cap for Standard Head		P058050

Ti-TU04 Head cap for Torque Head	P059050
<b>Ti-MU05</b> Head cap wrench for Miniature Head	Z265002
TF-SU05 Head cap wrench for Standard and Torque Head	Z265001

## Mach-Lite XT / Mach 2 / 200L / 300L / 400L Series

NMC-MU03 Cartridge for Miniature Head		P047
NMC-SU03 Cartridge for Standard Head	<b>O</b>	P045
NMC-TU03 Cartridge for Torque Head		P046

PTL O-ring Set Pack of 5	00000	Y900580
TA Bulb Pack of 3	111	Y900132
NMC-MU04 Head cap for Miniature Head	))	P047050



## Ti-Max 450

	I-SU03 ridge for ard Head	•	P041
Head	-MU04 I cap for ard Head	))	P040050

TA Bulb Pack of 3	101	Y900132
CQ45 Head cap wrench for Standard head		P624765

|--|



### PANA-MAX Series

MODEL	PRODUCTS	ORDER CODE	
PAX-SU03 Cartridge for Standard head, includes O-ring & wave washer	÷	Y900772	P. I S
PAX-TU03 Cartridge for Torque head, includes O-ring & wave washer		Y900773	<b>P</b>

MODEL	PRODUCTS	ORDER CODE	
PAX-SU04 Head cap for Standard Head		P074050	
PAX-TU04 Head cap for Torque Head		P075050	

MODEL	PRODUCTS	ORDER CODE
PAX-SU05 Head cap wrench for Standard and Torque Head	00	P074765

## PANA AIR $\Sigma$ Series

NPA-MU03 Miniature UP Cartridge	ģ	P004
NPA-SU03 Standard UP Cartridge	r d	P014
NPA-TU03 Torque UP Cartridge		P024
NPA-M03 Miniature Cartridge	ų.	T004

#### -NPA-S03 T014 Standard Cartridge 0 NPA-T03 T034 Torque Cartridge **Bur Wrench** T102702 For Miniature **Bur Wrench** T100702 For Standard & Torque

PA-S04 Miniature, Standard Head cap		T110290
PA-T04 Torque Head cap		T130290
PA-S07 Miniature, Standard Head cap wrench	0	T110765
MC-SU05 Torque Head cap wrench		P040765

## FX Series

FX25-04 Head cap for FX25, FX23	0)	C1052500
FX25-03 Cartridge for FX25	0	C1052700
FX23-03 Cartridge for FX23	O	C1056700

FX Spray nozzle For FX25, FX23, FX15	圠	C1052702	
Spray Nozzle For FX65		H019711	

		Pages 20-21
FX Wrench For FX25, FX23		C1052701
Tube (RSM)	9	Z166101

## NLZ

O-ring Set	0000	Y1003728
O-ring	0	D0312010 050
NLZ		E1152051
NLZ E U	P	U1142002

NLZ CD	Ô	E1152061
Purge Nozzle		P1027500
NLAC	Ņ	U499001
AC Cord		U439550

		Pages 24-25
NLZ STAY	I	Z1321
NLZ U BRACKET	1: 2	Z1322
NLZ MOUNTING PLATE		Z1323



## EX Series / Ti-Max X95EX

FPB-03 Cartridge for FPB	<u>O</u>	C875060
NAC-03 Cartridge for NAC	0	C030011
BB-03 Cartridge for BB		C037015
NBB-03 Cartridge for NBBW	廮	C210015
FFB-03 Cartridge for FFB	<b>Q</b>	C884060

Spray Nozzle For NAC, BB, FPB, FFB, TEP		C032701
Spray Nozzle for NM	<u> </u>	C039701
Spray Nozzle For EX-5B, EX-6B		H019711
FPB-02 Middle Gear	<del>i di</del> tt	C875012

NAC-02 Middle Gear	a (re	C032012
Cap Wrench for AR-Y(S)		C185751
Cap Wrench Black	U	C071751
Tube	9	Z166101

### Built-in





Y900580

### Micromotors

MODEL	PRODUCTS	ORDER CODE	MODEL	PRODUCTS	ORDER CODE	MODEL	PRODUCTS	ORDER CODE
TA-LED Assy	9	10001791	TM Bulb Pack of 3 for Tim40, Ti205L	1.1	Y900078	O-ring	0	D0313084 070
TA Bulb Pack of 3 for Ti40, Ti205L		Y900132	O-ring set Pack of 3 for all models	000	M154060	O-ring Complete set Pack of 4 for all models	0000	E1135083

## Phatelus Air Motor

PTL O-ring Set Packof 5

Pack 015	

Varios C	ombi Pro	
	barren a	

Chamber For Prophy use	1	U1135018	Wat Red
Chamber For Perio use	E.	U1135019	Tip
Handpiece Hose For Prophy use	Q	T1051001	ETip
Handpiece Hose For Perio use	9	T1053001	Tij
Power Handpiece For Prophy use		T1074001	Тір
Power Handpiece For Perio use		T1077001	Tip
Nozzle For Prophy use		T1074012	Steri
Nozzle For Perio use		T1077012	Irrig
VCP Bottle Set 400 mL		U1135017	VCF
VA2-LUX-HP Optic Handpiece	A Status	E351050	<mark>(Th</mark> i 1 for t
VA2LUX-SC Handpiece Cord for VA2LUX	$\bigcirc$	E351054	<b>(Thi</b> 1 for t
FC-79 Foot Control		Z1256001	Cha
Water Filter Set 3.6 m	0	U1135078	For
Water Filter	0	U387042	(Irrig

Water Pressure Reducing Valve	·2.	U1135093
Tip Wrench CR-10		Z221076
E Tip Replacement Wrench		Z217399
Tip Holder		Z221A080
Tip Cover L		Z217850
Tip Cover S	× m	Z217851
Sterilization case		Z1035001
Irrigation Pump		U1135079
VCP O-ring set Pack of 5	00000	Y1003435
O-ring (Thin section) 1 for the VCP bottle	0	D0312090 100
O-ring (Thick section) 1 for the VCP bottle	0	D0310075 150
Chamber Cap		U1135089
O-ring For Chamber Cap	$\bigcirc$	Y1003545
O-ring (Irrigation Bottle)	00	Y1003544

	l	Pages 30-31
O-ring 1 for the Handpiece Cord	0	Y1003546
O-ring Handpiece Hose	00	Y1003500
O-ring Nozzle	00	Y1003501
Air Hose 3.6 m	0	D0914406 036
Spanner Wrench 5 x 8, Pack of 2	<b>)</b>	Y1001301
VCP Ring Wrench	0	T1074601
Perio-Mate Nozzle Tip Pack of 40		Y1002741
Nozzle Tip Remover		T1043751
Lubrication Oil	-	Z016112
Cleaning Wire (L)		T798091
Cleaning Wire (S)		T798095
Cleaning File		T798092
Cleaning Brush		T798093
Unlocking tool		U1135256

Pages 30-31

## Varios 970 / 570 / 370 / 170

MODEL	PRODUCTS	ORDER CODE
VA2-LUX-HP Optic Handpiece	A Analas A	E351050
VA2-HP Non-Optic Handpiece	·····································	E350050
VA970LUX-SC Handpiece Cord for Varios 970 LUX	$\mathbf{O}$	E351055
VA970-SC Handpiece Cord for Varios 970	$\mathbf{O}$	E350055
VA170LUX-SC Handpiece Cord for Varios 170 LUX	0	E351056
VA170-SC Handpiece Cord for Varios 170	0	E350056
FC-70 Foot Control, 2.5 m		Z1008001
FC-71 Foot Control, 5 m for Varios 370		Z1008002
AC Adaptor <sup>2 m</sup> for Varios 570		Y1001762
VA370/370Lux AC Adaptor <sup>5 m</sup>		Y1001790
Water Supply Connecter		U387030
Water Filter Set (2 m) 2 water supply tube, water filter, water filter case	9	U387040



MODEL	PRODUCTS	ORDER CODE
Handpiece Holder for Varios 370		10001505
VA Bottle 400 400 mL for Varios 970		Z1047002
Irrigation Pump for Varios 970		10000643
O-ring for Handpiece Cord	0	D0310020 080
O-ring (Thin section) for VA Bottle 400	0	D0312090 100
O-ring (Thick section) for VA Bottle 400	0	D0310075 150
Varios 350/370 Stand		Z254
Varios 350/370 Mounting Bracket		Z259
Control Unit Holder for Varios 370	20	Y1001812
Spanner Wrench 5 x 8, Pack of 2	<b>~~</b>	Y1001301

Pages 33-35

## Varios 750 / 560 / 350 / 150

VA-LUX-HP Optic Handpiece		E250050
VA-HP Non-optic Handpiece		E177050
VA750LUX-SC Handpiece Cord for Varios 750 LUX	$\bigcirc$	E250055
VA560LUX-SC Handpiece Cord for Varios 560 LUX	$\bigcirc$	E250060
Middle Sheath		E250075
VA750-SC Handpiece Cord for Varios 750	$\bigcirc$	E177055
VA-SC Handpiece Cord for Varios 560	$\bigcirc$	E177060
FC-60 Foot Control, 2.5 m for Varios 750, 750 LUX 560 & 560 LUX		Z297001
FC-61 Foot Control, 4 m for Varios 350 & 350 LUX		Z300001
VA350 AC Adaptor Varios 350 & 350 LUX		U430001
Varios 150 Lux Built-in Module		U387012

Varios 150 Built-in Module		U387015
VA 150 LUX-SC Optic Cord		E250062
VA 150-SC Non-optic Cord	$\bigcirc$	E177062
Varios 350/370 Stand		Z254
Varios 350/370 Mounting Bracket		Z259
Unit Holder For Varios 350	1	Z253
VA Bulb Pack of 3	-	Y900107
Water Supply Tube 2 m	0	U387580
Water Supply Connecter		U387030
Water Filter Set (2 m) 2 water supply tube, water filter, water filter case	9	U387040
Water Filter Case	-60-	Y900069

Water Filter	0	U387042
Tube Ring Pack of 2		Y900077
CR-10 Tip Replacement Wrench with Torque Limiter	, the second sec	Z221076
Handpiece holder For Varios 350 & 150		Z250001
E Tip Replacement Wrench	ر بر الق	Z217399
Tip Holder		Z221A080
Tip Cover L		Z217850
Tip Cover S	(本) 開	Z217851
VA Bottle 350 mL for Varios 750		U424060
VA Bottle 500 mL for Varios 750	Î	U424062
Irrigation Pump for Varios 750		U424061



### S970 / AS2000 Air Scaler

MODEL	PRODUCTS	ORDER CODE
CR-20 Tip Replacement Wrench with Torque Limiter		Z1090001
E Tip Replacement Wrench		Z217399
Tip Holder		Z252080

Lubrication Oil	-	Z016112
Tip Cover L	× III	Z217850
Tip Cover S	× ĭ	Z217851

MODEL	PRODUCTS	ORDER CODE
S970 O-ring Set Pack of 4, for S970	00000	Y1001953
PTLO-ring Set Pack of 5	00000	Y900580

## Ti-Max Air Scaler

CR-20 Tip Replacement Wrench with Torque Limiter	Z1090001
Tip Holder	Z252080

Tip Cover L	Z217850
Tip Cover S	Z217851

PTL O-ring Set Pack of 5	00000	Y900580
Lubrication Oil	-	Z016112

## TASKAL Wizard

included Pack of 2	NE140         VI40988         Ni-MH Rechargeable         Y90010           Power Cord is         Y140988         Battery         Y90010
--------------------	--

\* Use only a rechargeable battery, size AAA Ni-MH (Nickel Metal Hydride). Never attempt to use a non rechargeable battery.

### Prophy-Mate neo

PMN-HP Handpiece with 60° nozzle head		T797010
Nozzle 60°		T797012
Nozzle 80°		T797013
Powder Case Cover		T798133
FLASH pearl 100 packages perbox		Y900693
Gasket		T798135
O-ring Front Nozzle	0	D0312039 070
O-ring (neo) Rear Nozzle	0	D0312029 070

PTL O-ring Set Pack of 5	000000	Y900580
PM O-ring Set Pack of 3	000	Y900054
Ring Wrench	0	T797601
Blower Nozzle- PTL (neo)		T798094
Blower Nozzle- KV (neo)	<b>-</b>	T886094
Blower Nozzle- SR (neo)		T887094
Blower Nozzle- WH (neo)		T888094
Blower Nozzle- BA (neo)		T889094

		5
Blower Nozzle- M4 (neo)	<b>.</b>	T884094
Blower Nozzle- B2 (neo)		T885094
Lubrication Oil		Z016112
Cleaning Wire (L)		T798091
Cleaning Wire (S)		T798095
Cleaning File		T798092
Cleaning Brush		T798093

## Prophy-Mate

- 1 /		
PM-S Handpiece Short type		T706010
PM-L Handpiece Long type		T705010
PM-PTL For NSK coupling		T705020
<b>PM-KV</b> For KaVo® coupling		T739020
PM-SR For Sirona® Quick coupling		T740020
PM-WH For W&H® Roto Quick coupling		T745020
PM-M4 For Midwest 4 hole joint		T719020
Powder Case Cover	1.Blue 2.Green 3.Pink	T705133 T705233 T705333

Cleaning Powder 100 packages per box	and the second s	Y900052
PTL O-ring Set Pack of 5	00000	Y900580
PM O-ring Set Pack of 3	$\bigcirc \bigcirc \circ$	Y900054
O-ring Front nozzle	0	D0312039 070
<b>O-ring</b> Rear nozzle	0	D0312029 070
Nozzle		T705A013
Ring Wrench	0	T705401

Blower Nozzle		T705094
Air Gasket	$\bigcirc$	T705136
Gasket	$\bigcirc$	T705135
Lubrication Oil	-	Z016112
Cleaning Wire		T705090
Cleaning File		T705167
Cleaning Brush		T705092

Pages 46-47

Page 42

## Perio-Mate

MODEL	PRODUCTS	ORDER CODE
PER-HP	× الله	T1043010
Nozzle		T1043012
Powder Case Cover		T798133
Gasket		T798135
O-ring Front Nozzle	0	D0312039 070
O-ring (PER) Rear Nozzle	0	D0312023 060
PTL O-ring Set Pack of 5	00000	Y900580
PM O-ring Set Pack of 3	000	Y900054

MODEL	PRODUCTS	ORDER CODE
Ring Wrench	0	T797601
Nozzle Tip Remover		T1043751
Blower Nozzle- PTL (PER)	Reference in the second se	T1042094
Blower Nozzle- KV (PER)		T1044094
Blower Nozzle- SR (PER)	<b>4</b>	T1046094
Blower Nozzle- WH (PER)		T1048094
Blower Nozzle- BA (PER)		T1050094
Blower Nozzle- M4 (PER)	-	T1052094

MODEL	PRODUCTS	ORDER CODE
Blower Nozzle- B2 (PER)		T1054094
Lubrication Oil	-	Z016112
Cleaning Wire (L)		T798091
Cleaning Wire (S)		T798095
Cleaning File		T798092
Cleaning Brush		T798093

Pages 48-51

Page 52

#### ENDO-MATE TC2

ENDO-MATE TC2 Motor	E346	Cord for MPA, MPAS	$\bigcirc$	C876021	Power Cord	U439550
Battery Charger	U614	Connection Cord Clip		C876509	Ni-MH Rechargeable Battery Pack of 2	Y900103

Connection Cord Clip		C876509	Ni-MH Rechargeable Battery Pack of 2	11	Y900103	NE140 Power Cord is included		Y140988
-------------------------	--	---------	--	----	---------	------------------------------------	--	---------

#### ENDO-MATE DT

ENDO-MATE DT Unit	U421002
ENDO-MATE DT Motor & Cord	E275
Handpiece Stand	Z095206

	ALDI						
ENDO-MATE DT Unit		U421002	Cord for MPA, MPAS	$\bigcirc$	C876021		
ENDO-MATE DT Motor & Cord		E275	ENDO-MATE DT Adaptor	<b>.</b>	U480		
Handpiece Stand		Z095206	Connection Cord Clip		C876509		
* Use only a rechargeabl	* Use only a rechargeable battery, size AAA Ni-MH (Nickel Metal Hydride). Never attempt to use a non rechargeable battery.						

		Page 53
Rechargeable Batteries	1	U421070
FC-15 Foot Control		Z248



ENDO-MATE TC2 / ENDO-MATE DT / ENDO-MATE AT Heads Heads for Endodontic Application Page 55



### ENDO-MATE TC2 / ENDO-MATE DT / TASKAL Wizard Heads Heads for Prophylaxis Application Page 55



## ENDO-MATE TC2 / ENDO-MATE DT / ENDO-MATE AT Heads Endodontic / Prophylaxis Application Page 55







### iPexⅡ

iPexII File Clip		U1109351
iPexII Tester	S.	U1109353

## Pages 56-57

Pages 58-59

iPexII Probe	U1109352	Lip Hook	$\sim$	U501513

#### iPex

File Clip		U501512
Extension Cord	$\bigcirc$	U501514

Probe	$\mathbf{Q}$	U501511	Lip Hook	$\sim$	U501513	
				·		

#### VIVA ace

isoE-LUX	(Optional)	Z1265
V-ace Vacuum Nozzle* <sup>10 pcs</sup>	(Optional)	S900070
V-ace Vacuum Hose Set	0	U1144074
V-ace Vacuum Bottle Set	<b>Ö</b> .	U1146070
V-ace 3way Syringe Set	9	U1144040
V-ace 3way Syringe Nozzle		U1144046
V-ace Vacuum Junction Hose	6	U1144753

Vacuum Cap A	))	U1144750
Vacuum Cap B	9	U1144751
Hose Cap		U1144752
V-ace Water Bottle Set		U1146080
FC-76S		Z1082005
FC-70S	Ó	Z1008006
AC Cord		U439550

V-ace Shoulder Belt		U1144370
Gasket For Water Bottle	0	U1144729
Gasket For Vacuum Bottle	0	U1144636
Gasket For Vacuum Bottle	0	Z1137352
Filter		U1144727

#### VIVAMATE G5 Pages 60-61 **VIVAMATE G5** U1068004 Z095206 AC Cord U439550 Handpiece Stand -230V Control unit VMG30EM MC **Carrying Set Battery Pack** U1068052 Y1002171 E1069 VIVAMATE G5 Micromotor with Cord For VIVAMATE G5 FC-76M AC Adaptor Z1082002 U1115 For VIVAMATE G5 Foot Control Ontional

\*Design is subject to change.



### VIVAsupport 2

FC-76M Foot Control	(Optional)	Z1082002
VS Branch Tube set For Varios 370	(Optional)	Z1125091
Battery Pack		U1068052
Junction Cable	$\bigcirc$	U1089600
Disposable Saliva Ejector Pack of 10		Z1137054
VS Saliva Tube A set of Saliva Joint, Saliva Inline, and Saliva Tube	O.	Z1137050



		0
VS Irrigation Tube	Ó	Z1125050
Tube Clamp Set Pack of 6	***	U1089058
AC Adaptor With Waterproof Rubber Sheet	-	U1115003
AC Cord	00	U439550
VS Carrying Case		U1089054
VS Tray	to America	U1089111

Pages 60-61

Pages 62-64

## Surgic Pro / Surgic Pro+

Tube Holder		E295105
Motor Cord	$\bigcirc$	E1023061
Handpiece Stand	iti الله الله الله الله الله الله الله الل	Z1029201

Irrigation Tube Pack of 5	$\bigcirc$	Y1003452
Coolant Solution Hanger Post	S	U370152
Handle Set		Z1027001

Protection Plug	10001595
Tube Holder Pack of 7	Y900083
SG-CASE Sterilization Cassette	20001348

## Surgic Pro / VarioSurg3

SG Link Stand		Z1176
---------------	--	-------



## VarioSurg3

E Tip Replacement Wrench For V10-S		Z217399
VS Tip Wrench For SG1A, SG8A CR-40	AN IN IN	Z305350
Tip Wrench CR-30		10000977

Tips Holder		20001327
Handpiece Stand		Z1029201
Saline Solution Hanger Post	S	U564152

		Pages 72-73
Irrigation Tube Pack of 5		Y1003452
Tube Holder Pack of 7	X III	Y900767
VA-SG-CASE Sterilization Cassette		20001326

## VarioSurg

VS-LED-HPSC Cord 2 m		E1084
VA-SGN-HPSC Cord 2 m		E377
E Tip Replacement Wrench	BEE ₩	Z217399
Tip Wrench CR-30	A THE	10000977





## Surgic AP

MODEL	PRODUCTS	ORDER CODE	MODEL	PRODUCTS	ORDER CODE	
SG50MS	- Harrison (	E290	Irrigation Pump Pack of 2		Y1002196	
Irrigation Tub Pack of 5	e	Y900197	Protection Plug		10001595	



## Surgic XT Plus / LED / Surgic XT

SG50 LED Micromotor with Cord	E1049001
SGL50M Micromotor with Cord	E295
SG50MS Micromotor with Cord	E290
Tube Holder	E295105
Surgic XT Plus Micromotor Cord 2 m	E295051



Handle Set for Foot Control		Z1027001
Protection Plug		10001595
Irrigation Tube Pack of 5	9	Y1003452
Tube Holder Pack of 7		Y900083

## Surgical Handpieces

Internal Spray Nozzle	T A A A A A A A A A A A A A A A A A A A	10000324
Nozzle Holder X-SG20L X-DSG20L, X-DSG20	ش ۳	20000396

Nozzle Holder For SG20	A M	20000357
Y-Connector	>	C823752



## Surgical Handpieces Ti-SG20L / Ti-SG25L

Internal Spray Nozzle	

C495035 Y-Conne
-----------------

ector c	823752
---------	--------

## Surgical Handpieces SGM / SGMS / SGQ series

SGM-I Ultra Miniature Head Latch type		C293
SGMS-I With Depth Indicator	K H	C594
ER16i 16:1 Reduction Handpiece	× m	C628
ER20i 20:1 Reduction Handpiece	× m	C629
Internal Spray Nozzle For SGM, SGMS		C293025

Internal Spray Nozzle For SGQ		C823026
Internal Spray Nozzle Clamp For SGQ		C823751
Irrigation Tube Clamp	∧ ™	C202750
Y-Connector	$\rightarrow$	C823752
Wrench for Handpiece Attachment For SGM, SGMS	and the second	Z103101

Page 70

Page 71

K040751

Y900160

		0
Wrench for Handpiece Attachment For SGQ		Z103118
Ruler For SGMS	2000 arrange	Z217399
Depth Indicator (L) For SGMS		C594031
Depth Indicator (S) For SGMS		C594021

Page 69

## Micro Surgery Handpieces



**Bur Stopper** 



### iSD900

MODEL	PRODUCTS	ORDER CODE
Quick Charger for iSD900		U1070001
iSD900 Motor		E1060001
iSD-HP	The second secon	C1060

MODEL	PRODUCTS	ORDER CODE
Power Cord		U439550
Torque Calibrator	0	Z1056001
Calibration Bur	N N N N N N N N N N N N N N N N N N N	Z1057101

#### Pages 76-77

Pages 80-81

MODEL	PRODUCTS	ORDER CODE
On/Off Switch Lever	述 題	Z1070001
Ni-MH Rechargeable Battery Pack of 2		Y900103
	e battery, size AAA Ni-MH a non rechargeable batte	

### iCare

Maintenance Oil 1 Bottle, 1 L	Z016130
Chuck Lubrication Nozzle	Z257301



HP Head Filter Pack of 200	U1120118
Oil Absorber Sheet Pack of 10	U433135

## Care3 Plus / Care3

Maintenance Oil 1 Bottle, 1 L	Z016117
Maintenance Oil Pack of 6 Bottles	Y900138

## Care3 Plus

Mist Filter Set Pack of 12		Y900159
Air Filter	Ť	U508352



- ]

Air Filter Element

Oil Absorber Sheet Pack of 20

U433090

U508353

Y900186

Oil Absorber Sheet	 U433135
Pack of 10	

Pack of 10	Dil Absorber Sheet Pack of 10		U433135
------------	-------------------------------------	--	---------

## ULTIMATE XL / XL-D / XL-K / XL-F

UMXL-TM Motor Torque type with 1.2 m cord		E355
UMXL-CM Motor Compact type with 1.2 m cord		E356
UMXL-TM 2M Motor Torque type with 2 m cord		E355002
UMXL-CM 2M Motor Compact type with 2 m cord		E356002
UHRXL-T Attachment Torque type		H269
UHRXL-C Attachment Compact type		H271
Motor Cord T Torque type 1.2 m	Q	E355051

Motor Cord C Compact type 1.2 m	Q	E356051
Motor Cord T 2M Torque type 2 m	Q	E355055
Motor Cord C 2M Compact type 2 m	Q	E356055
FC-64 Foot Control for XL, XL-D		Z304
Handpiece Stand Wrench is not included		Z095201
Chuck-2.35A	G	H203A180A
Handpiece Holder For XL	<b>A</b>	Y900770

	I	Pages 84-85
Wrench for Locking Rotation	2	H269751
Wrench for Adjusting Chuck	2-0	K015751
Bracket Set For XL-D, XL-K		U364090
Fuse-T1.6A		D1200116010
UMXL-TM Armature Assy		E367011
UMXL-CM Armature Assy		E368011

## ULTIMATE 500 / 500D / 500K / 500F

MODEL	PRODUCTS	ORDER CODE
UM50T Motor Handpiece Torque type		Y140562
UM50C Motor Handpiece Compact type		Y140563
UM50T 2M Motor Handpiece Torque type		Y140670
UM50C 2M Motor Handpiece Compact type		Y140671
UM50TM 2M Motor Torque type Includes 2 m cord		E113002
UM50CM 2M Motor Compact type Includes 2 m cord		E187002

MODEL	PRODUCTS	ORDER CODE
UHR50T Attachment Torque type		H165001
UHR50C Attachment Compact type		H189001
UM50TM Cord 2 m	Q	E113055
UM50CM Cord 2 m	Q	E187055
FC-40 Foot Control For 500, 500D		Z056

MODEL	PRODUCTS	ORDER CODE
Handpiece Stand Wrench is not included		Z095201
Chuck-2.35 A	G	H203A180A
Handpiece Holder		Y900071
Wrench for Locking Rotation	2	H269751
Wrench for Adjusting Chuck		K015751

## ULTIMATE 450 / 450K / 450F

UM45C Motor handpiece for UM450 Includes 2 m Cord and 2 different Wrenches	1 #1	Y141266
UM45CM Motor for UM450 Includes 2 m cord	-	E187005
UHR45C Attachment for UM450		H203002
UM45CM Cord 2 m	Q	E187061

FC-40 Foot Control For 450	Z056
Handpiece Stand Wrench is not included	Z095201
Chuck-2.35 A	H203A180A
Handpiece Holder	Y900071

Wrench for Locking Rotation	3	H269751
Wrench for Adjusting Chuck		K015751
Bracket Set For 450K		U364090

## VOLVERE i7

GX35RM-B & SCD Motor + cord	E1179
GX35EM-B & SCD E-type motor + cord	E1180
UHR45C Handpiece for GX35RM-B	 H203002

VR-EB E-Type Handpiece		H1062
Carbon Brush For GX35RM-B, GX35EM-B Pack of 2	ĴĴ	E023011S
Chuck-2.35 A		H203A180A

		Pageloo
FC-76 Foot Control		Z1082
Handpiece Stand		Z095206
Wrench for Adjusting Chuck	<b>&gt;</b>	K015751

## VOLVERE Vmax

GX35RM & SCD Standard Micromotor with Cord for UHR35		E205
GX35EM & SCD E-Type Micromotor with Cord for VR-E	-	E054
GX35RM Standard Micromotor for UHR35		E205015
GX35EM E-Type Micromotor for VR-E		E054015
UHR35 Handpiece	-	H214

VR-E E-Type Handpiece		H178
Carbon Brush for GX35M, GX35EM Pack of 2	ĴĴ	E023011S
Chuck-2.35 A		H203A180A
Handpiece Stand		Z095201
Handpiece Holder	<i>.</i>	Y900140

FC-40 Foot Control		Z056
Vmax35SCD Straight Cord		E257012
Vmax35CCD Coiled Cord	$\sum$	E257013
Wrench for Adjusting Chuck		K015751

#### MIO

MODEL	PRODUCTS	ORDER CODE
UM50 Motor handpiece		Y140802
MIO-35EM & SCD E-Type Micromotor with Cord		E236
MIO-35M Micromotor		E235015
MR Handpiece		H203

MODEL	PRODUCTS	ORDER CODE
MIO-35EM E-Type Micromotor		E236015
MIO-35SCD Cord		E235012
VR-E E-Type Handpiece		H178
Chuck-2.35 A	5	H203A180A

201

-

T815016

T815019

T815220

Z101240

PR-03

PRESTO Cartridge

Chuck

Hose for PRESTO

<sup>2 m</sup> Secondary Hose for PRESTO

2 m

MODEL	PRODUCTS	ORDER CODE
Handpiece Stand		Z010133
Carbon Brush For MIO-35M, MIO-35EM	¢_↓¢	E194060
FC-11 Foot Control (ON, OFF)		Z154002

## PRESTO II

PRESTO II Unit	@;	Z307015
PR-HP PRESTO Handpiece Includes 2 m hose	1 400 1	T815
AFC-40 Foot Control	-0	Z127
Handpiece Stand		Z010134

## PRESTO AQUA LUX

PRESTO AQUA LUX Control Unit	P	Z1038A002
PRA-LUX-HP PRESTO AQUA LUX Handpiece	t stars	T1002
PR-AQL Hose Coupling Hose	$\bigcirc$	Z1050



		Page 87
LAB Spanner Wrench	<b></b>	H005751
Chuck Wrench	3	C034751
Bur-inserting Tool		T815030

#### Page 87

PRESTO AQUA LUX Cord	8	U439550
PTL O-ring Set Pack of 5	000000	Y900580

### PRESTO AQUA II

PRESTO AQUA II Unit	9	Z308015
PRA-HP PRESTO AQUA Handpiece		T816





## PRESTO AQUA LUX / PRESTO AQUA II

Bottle Gasket	0	U379112
Chuck		T815019
AFC-40 Foot Control	-9	Z127
Secondary Hose for PRESTO 2 m	0	Z101240
Water Filter Set 2 water supply tube, water filter, water filter case	9	U387040

#### Water Filter with Case Y900069 Water Filter 0 U387042 **Tube Ring** Y900077 Pack of 2 PRAII Z308040 Bottle Set PRAII . Z308041 Bottle Lid

		Page 87
PRA II Bottle		Z308601
PRAII Bottle O-ring set Pack of 2	00	Y900327
Bracket Set		Z308060
Chuck Wrench	3	C034751
Bur-inserting Tool		T815030

SPARE PARTS

## **Operation and Daily Maintenance Guide NSK** High Speed Air Turbine

## INSTALLATION

### Air Pressure:

**DO NOT** exceed  $3.0 \text{kg/cm}^2 = 3.0 \text{bar} = 0.30 \text{MPa}$ 

## May vary from model / brand

## Remove moisture in the air

- Always drain water from the air compressor.

## Remove dust in the air

- Always use an air filter in the air hose.



## **OPERATION**

Standard Shank for Torque/Standard head

Short Shank

for Miniature head



For wrench type chuck, do not fasten the knob too tightly.

Use a FRESH BUR. Do not use a bent,

Do not overload. Observe a "Feather Touch Cutting Method" for effective excavation.

worn or damaged bur.



## **LUBRICATION**

🔶 Insert the bur all the way

into the chuck until it stops.



 Use only a Special Oil Spray designed for air turbine handpieces, such as NSK's Pana Spray Plus.

Spray Nozzle



- For Coupling Type, use NSK's SPRAY NOZZLE enclosed in the set box. For M4/B2 Type, blow the spray from the Drive Air Hole.
- Spray for 2-3 seconds until the oil comes out from the head. Repeat if the oil contains colored particles.



## At least TWICE A DAY, and **EVERYTIME BEFORE AUTOCLAVING.**

(After morning session and evening session)

## iCare **ONE STOP SOLUTION**

**For Lubrication** 

## **STERILIZATION**

Never use any chemical solution for sterilization.

Never use ultrasonic bath.

Brush off excess dirt and wipe clean with alcohol soaked cloth.

### For Autoclaving :

- Spray lubricate every PANA SPRAY Plus time prior to autoclaving.
  - Put the handpiece into a pouch and seal it completely.
  - Autoclave for 20min. at 121°C. or 15min. at 132°C.

# Soy NO! io Counterfeit 支持正版, 请不要购买仿制品



...and even **NSK** copy product with similar packaging!

Beware of fake NSK products imported by third parties. Please contact local authorized agent and its reliable sub-dealers for genuine NSK products with full after-sales services.

## www.nsk-dental.com



### **NSK Companies Worldwide**

NAKANISHI INC. www.nsk-dental.com 700 Shimohinata, Kanuma, Tochigi 322-8666, Japan TEL: +81 289 64 3380 FAX: +81 289 62 5636

#### NSK Europe GmbH

Elly-Beinhorn-Strasse 8, 65760 Eschborn, Germany TEL: +49 6196 77606 0 FAX: +49 6196 77606 29

#### NSK France S.A.S.

32 rue de Lisbonne, 75008 Paris, France TEL: +33 1 56 79 59 80 FAX: +33 1 56 79 59 81

#### NSK United Kingdom Ltd.

Office 4, Gateway 1000, Arlington Business Park, Whittle Way, Stevenage, SG1 2FP, UK TEL: +44 1438 310670 FAX: +44 1438 310671

#### NSK Dental Spain S.A.

C/Módena, 43 El Soho-Európolis, 28232 Las Rozas de Madrid, Spain TEL: +34 91 626 61 28 FAX: +34 91 626 61 32

#### NSK Dental Italy S.r.l.

Via dell'Agricoltura 21, 36016 Thiene VI, Italy TEL: +39 0445 820070 FAX: +39 0444 367436

#### NSK America Corp.

1800 Global Parkway, Hoffman Estates, IL 60192, USA TEL: +1 888 675 1675 FAX: +1 800 838 9328

#### NSK America Latina Ltda.

Rua Blumenau, 735, Sala 02, América, Joinville SC 89204-251, Brazil TEL: +55 47 3804 6569 FAX: +55 47 3804 5248

#### NSK Oceania Pty. Ltd.

Unit 12, 809-821 Botany Road, Rosebery NSW 2018, Australia TEL: +61 2 8306 3000 FAX: +61 2 8306 3030 CALL: 1300 44 33 21

#### NSK Oceania Ltd.

Ground Floor, Suite D, 272 Parnell Road, Parnell, Auckland 1052, New Zealand TEL: +6495292383 FAX: +6495230181 CALL: 0800443321

#### NSK Shanghai Co., Ltd.

Room 1005, Tower I, No.523 Loushanguan Road, Changning District, Shanghai, China TEL: +86 21 6252 7272 FAX: +86 21 6252 7855

#### NSK Dental Korea Co., Ltd.

5F Ewha Building, 70 Sunyu dong 2ro, Youngdeungpo-gu, Seoul 150-045, Korea TEL: +82 2 2633 8990 FAX: +82 2 2633 8980

#### NSK Nakanishi Asia Pte. Ltd.

51 Changi Business Park Central 2, #07-10 The Signature, 486066 Singapore TEL: +65 6376 5018 FAX: +65 6376 0233

#### NSK Middle East FZCO

Room 6EA701, 7th Floor, East Wing No.6, Dubai Airport Free Zone, PO Box 54316, Dubai, UAE TEL: +971 4 204 5507 FAX: +971 4 204 5508

#### NSK Rus & CIS

2, Entuziastov bulvar, 11th floor, Moscow 109544, Russia TEL: +7 495 967 96 07 FAX: +7 495 967 96 08

\*Specifications are subject to change without notice. \*Please read the Operation Manual carefully before use, and file for future reference. \*This world catalogue is prepared to exhibit major products. The product is subject to the approval by the authority, and we suggest to check the product availability with your local distributor.

NSK

